

AVENUE A115

BOULEVARD B215

SERIAL RANGE: 21286001 - ____

P-13525 (Rev C - 4/22)

COUNTRY CLIPPER AVENUE-A115 & BOULEVARD-B215

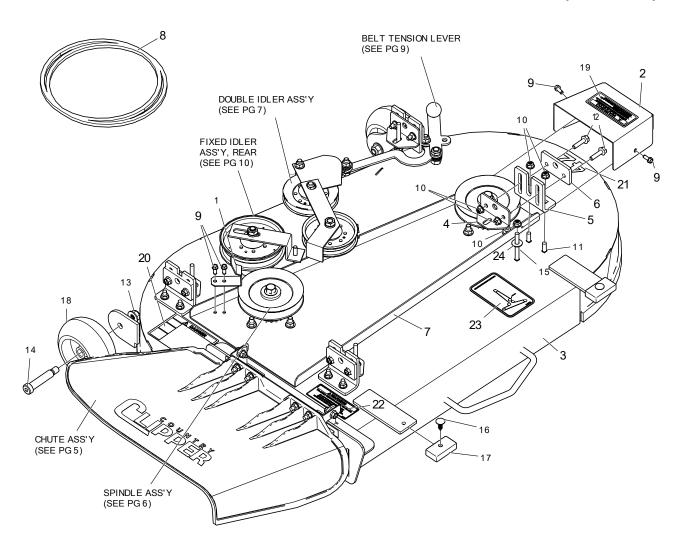
SERIAL RANGE 21286001 - _____ ZERO TURN RADIUS MOWER TABLE OF CONTENTS

SECTION 1 – MOWER DECKS AND RELATED PARTS

- 1. 42" DECK ASSEMBLY
- 2. 48" DECK ASSEMBLY
- 3. 54" DECK ASSEMBLY
- 4. 60" DECK ASSEMBLY
- 5. DISCHARGE CHUTE ASSEMBLY
- 6. DECK SPINDLE ASSEMBLY
- 7. DOUBLE IDLER & RELATED PARTS (42" DECK)
- 8. DOUBLE IDLER & RELATED PARTS (48", 54" & 60" DECK)
- 9. BELT TENSION LEVER
- 10. FIXED IDLERS & RELATED PARTS
- 11. LIFT HANDLE ASSEMBLY & RELATED PARTS
- 12. DECK SCISSOR LIFT ASSEMBLY & RELATED PARTS
- SECTION 2 TRACTOR FRAME AND RELATED PARTS
 - 13. FOOT DECK & TIRES (AVENUE)
 - 14. FOOT DECK & TIRES (BOULEVARD)
 - 15. FRONT PANEL ASSEMBLY & RELATED PARTS
 - 16. FRONT PANEL ASSEMBLY & RELATED PARTS (CONT)
 - 17. BATTERY BOX
 - 18. BRAKE ASSEMBLY
- SECTION 3 TRACTOR DRIVE AND RELATED PARTS
 - 19. FUEL TANK ASSEMBLY
 - 20. JOYSTICK CONTROL & RELATED PARTS
 - 21. JOYSTICK ASSEMBLY
 - 22. JOYSTICK ASSEMBLY MOUNTING & RELATED PARTS
 - 23. TWIN LEVER CONTROL & RELATED PARTS
 - 24. TWIN LEVER ASSEMBLY
 - 25. CONTROL PANEL
 - 26. FENDER ASSEMBLY & RELATED PARTS
 - 27. TRANSMISSION ASSEMBLY & RELATED PARTS (AVENUE & BOULEVARD)
 - 28. TRANSMISSION ASSEMBLY & RELATED PARTS (BOULEVARD)
 - 29. TRANSMISSION ASSEMBLY & RELATED PARTS CON'T (BOULEVARD)
 - 30. SEAT BASE & RELATED PARTS
 - 31. ENGINES
 - 32. ENGINE & CLUTCH MOUNTING & RELATED PARTS
 - 33. WIRE HARNESS & RELATED PARTS
 - 34. WIRE HARNESS SCHEMATIC

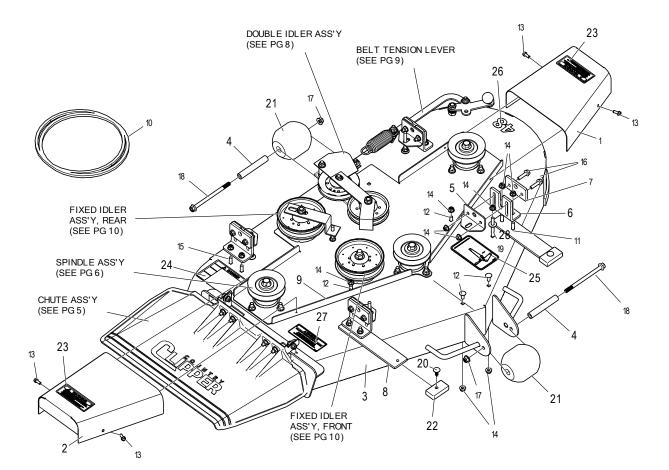
Country Clipper Division, Shivvers Manufacturing Inc. 613 W English St. Corydon, IA 50060-0467 Ph. 641-872-2544 Fax. 641-872-1593

42" DECK ASSEMBLY {714F-002A}

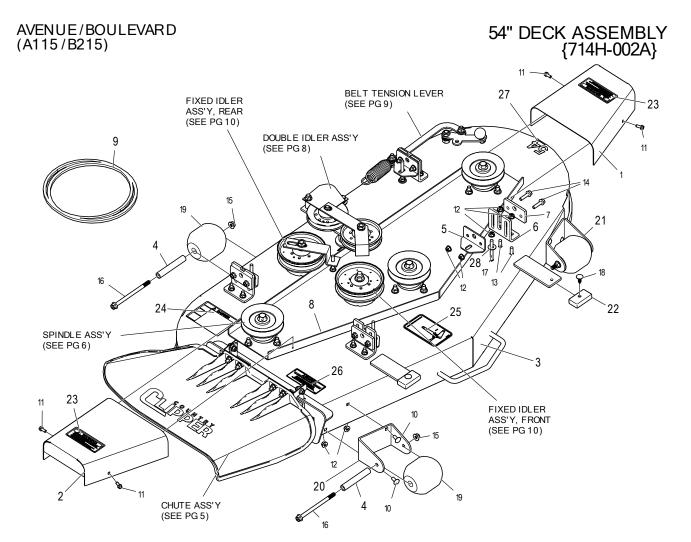


| TEM # | QTY | PART # | DESCRIPTION |
|-------|-----|-----------|--|
| 1 | 1 | 700-058P | GUIDE, BELT |
| 2 | 1 | 714-009A | 42" PULLEY COVER W/ DECALS |
| 3 | 1 | 714-052A | 42" DECK W/ DECALS |
| 4 | 4 | 714-179P | PLATE, ADJUSTMENT W/ FLANGE |
| 5 | 3 | 714-383P | DECK HANGER TAB |
| 6 | 4 | 714-424P | PLT, CLAMP |
| 7 | 1 | 714A-005P | DECK STIFFENER, 42" |
| 8 | 1 | D-3948 | BELT, BANDO, B-122 |
| 9 | 4 | F-2030 | HEX, WASHER HEAD SCREW, 1/4 X 5/8", SELF-TAPPING |
| 10 | 18 | F-2063 | NUT, 5/16-18, NYLOC, FLANGED, YZ |
| 11 | 6 | F-2066 | BOLT, CARRIAGE, 5/16-18 X 1", YZ, GR5 |
| 12 | 8 | F-2122 | FHCS, 5/16-18 X 1-1/4", YZ, GR5, FULL THD |
| 13 | 2 | F-2152 | NUT, 1/2-13 NYLOC, FLANGED, YZ |
| 14 | 2 | F-2232 | SHCS, 5/8" X 2-1/2", CZ |
| 15 | 4 | F-2234 | CARRIAGE BOLT, 5/16-18 X 3" FULL THREAD |
| 16 | 2 | F-2250 | CLIP, FIR TREE, 1/4" X 1", BLACK NYLON |
| 17 | 2 | H-2959 | WEAR PAD |
| 18 | 2 | H-2968 | ANTI-SCALP WHEEL, 5" X 2-1/2" |
| 19 | 1 | P-10935 | DECAL, "WARNING ROTATING DRIVE" |
| 20 | 1 | P-10941 | DECAL "DANGER ROTATING BLADES" |
| 21 | 1 | P-11949 | DECAL, DECK SIZE, 42 |
| 22 | 1 | P-12706 | WARNING DECAL, DISCHARGE CHUTE |
| 23 | 1 | P-12712 | DECAL WRANGLER BELT ROUTING |
| 24 | 3 | F-1009-02 | WASHER, FLAT |

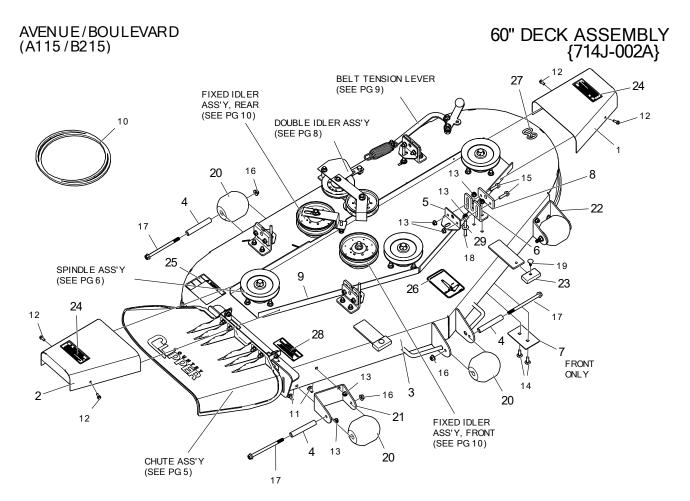
48" DECK ASSEMBLY {714G-002A}



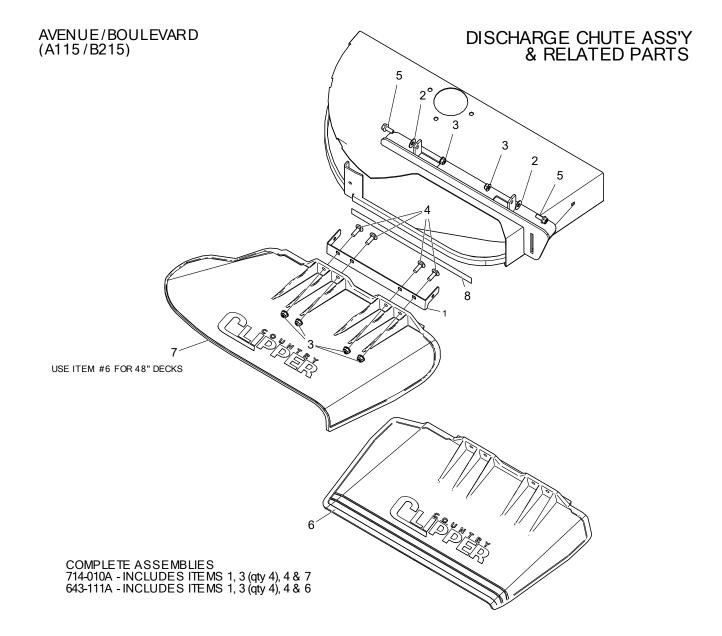
| ITEM # | QTY | PART # | DESCRIPTION |
|--------|-----|-----------|--|
| 1 | 1 | 714-124A | PULLEY COVER W/ DECALS, TRIM |
| 2 | 1 | 714-123A | PULLEY COVER W/ DECALS, DISCHARGE |
| 3 | 1 | 714-053A | 48" DECK W/ DECALS |
| 4 | 3 | 714-133P | BUSHING, ROLLER BRACKET |
| 5 | 4 | 714-179P | PLATE, ADJUSTMENT W/FLANGE |
| 6 | 4 | 714-383P | DECK HANGER TAB |
| 7 | 4 | 714-424P | PLT, CLAMP |
| 8 | 2 | 714-426P | PLT, DECK STOP |
| 9 | 1 | 714B-005P | DECK STIFFENER, 48" |
| 10 | 1 | D-3949 | BANDL BELT B-144 |
| 11 | 4 | F-1106 | BOLT, CARRIAGE, 5/16-18 X 1-1/4, YZ, GR5 |
| 12 | 4 | F-1671 | CARRIAGE BOLT,5/16-18 X 3/4", YZ, GR5 |
| 13 | 4 | F-2030 | HEX, WASHER HEAD SCREW, 1/4 X 5/8", SELF-TAPPING, YZ |
| 14 | 24 | F-2063 | NUT, 5/16-18, NYLOC, FLANGED, YZ |
| 15 | 4 | F-2066 | BOLT, CARRIAGE, 5/16-18 X 1", YZ, GR5 |
| 16 | 8 | F-2122 | FHCS, 5/16-18 X 1-1/4", YZ, GR5, FULL THD |
| 17 | 3 | F-2151 | NUT, 3/8-16 NYLOC, FLANGED, YZ |
| 18 | 3 | F-2222 | FHCS, 3/8-16 X 5-1/2", YZ, GR5 |
| 19 | 4 | F-2234 | CARRIAGE BOLT, 5/16-18 X 3" FULL THREAD |
| 20 | 2 | F-2250 | CLIP, FIR TREE, 1/4" X 1", BLACK NYLON |
| 21 | 3 | H-2768 | ROLLER, 3-3/4 DIA. X 4" |
| 22 | 2 | H-2959 | WEAR PAD |
| 23 | 2 | P-10935 | DECAL, "WARNING ROTATING DRIVE" |
| 24 | 1 | P-10941 | DECAL, "DANGER ROTATING BLADES" |
| 25 | 1 | P-11932 | DECK BELT ROUTING |
| 26 | 1 | P-11950 | DECAL, DECK SIZE, 48 |
| 27 | 1 | P-12706 | WARNING DECAL, DISCHARGE CHUTE |
| 28 | 4 | F-1009-02 | WASHER, FLAT |



| ITEM # | QTY | PART # | DESCRIPTION |
|--------|-----|-----------|--|
| 1 | 1 | 714-124A | PULLEY COVER W/ DECALS, TRIM |
| 2 | 1 | 714-123A | PULLEY COVER W/ DECALS, DISCHARGE |
| 3 | 1 | 714-094A | 54" DECK W/ DECALS |
| 4 | 4 | 714-133P | BUSHING, ROLLER BRACKET |
| 5 | 4 | 714-179P | PLATE, ADJUSTMENT W/FLANGE |
| 6 | 4 | 714-383P | DECK HANGER TAB |
| 7 | 4 | 714-424P | PLT, CLAMP |
| 8 | 1 | 714C-005P | DECK STIFFENER, 54" |
| 9 | 1 | D-3950 | BANDL BELT B-154 |
| 10 | 4 | F-1671 | CARRIAGE BOLT,5/16-18 X 3/4", YZ, GR5 |
| 11 | 4 | F-2030 | HEX, WASHER HEAD SCREW, 1/4 X 5/8", SELF-TAPPING, YZ |
| 12 | 24 | F-2063 | NUT, 5/16-18, NYLOC, FLANGED, YZ |
| 13 | 8 | F-2066 | BOLT, CARRIAGE, 5/16-18 X 1", YZ, GR5 |
| 14 | 8 | F-2122 | FHCS, 5/16-18 X 1-1/4", YZ, GR5, FULL THD |
| 15 | 4 | F-2151 | NUT, 3/8-16 NYLOC, FLANGED, YZ |
| 16 | 4 | F-2222 | FHCS, 3/8-16 X 5-1/2", YZ, GR5 |
| 17 | 4 | F-2234 | CARRIAGE BOLT, 5/16-18 X 3" FULL THREAD |
| 18 | 2 | F-2250 | CLIP, FIR TREE, 1/4" X 1", BLACK NYLON |
| 19 | 4 | H-2768 | ROLLER, 3-3/4 DIA. X 4" |
| 20 | 1 | H-2938 | PLATE, ROLLER BRACKET |
| 21 | 1 | H-2939 | PLATE, ROLLER BRACKET |
| 22 | 2 | H-2959 | WEAR PAD |
| 23 | 2 | P-10935 | DECAL, "WARNING ROTATING DRIVE" |
| 24 | 1 | P-10941 | DECAL, DANGER |
| 25 | 1 | P-11932 | DECK BELT ROUTING |
| 26 | 1 | P-12706 | WARNING DECAL, DISCHARGE CHUTE |
| 27 | 1 | P-13131 | DECAL, DECK SIZE, 54 |
| 28 | 4 | F-1009-02 | WASHER, FLAT |



| ITEM # | QTY | PART # | DESCRIPTION |
|--------|-----|-----------|--|
| 1 | 1 | 714-124A | PULLEY COVER W/ DECALS, TRIM |
| 2 | 1 | 714-123A | PULLEY COVER W/ DECALS, DISCHARGE |
| 3 | 1 | 714-095A | 60" DECK W/ DECALS |
| 4 | 5 | 714-133P | BUSHING. ROLLER BRACKET |
| 5 | 4 | 714-179P | PLATE. ADJUSTMENT W/FLANGE |
| 6 | 4 | 714-383P | DECK HANGER TAB |
| 7 | 2 | 714-404P | REINFORCEMENT PLATE. 60" |
| 8 | 4 | 714-424P | PLT. CLAMP |
| 9 | 1 | 714D-005P | DECK STIFFENER, 60" |
| 10 | 1 | D-3951 | BANDL BELT B-166 |
| 11 | 4 | F-1671 | CARRIAGE BOLT,5/16-18 X 3/4", YZ, GR5 |
| 12 | 4 | F-2030 | HEX, WASHER HEAD SCREW, 1/4 X 5/8", SELF-TAPPING, YZ |
| 13 | 24 | F-2063 | NUT, 5/16-18, NYLOC, FLANGED, YZ |
| 14 | 8 | F-2066 | BOLT, CARRIAGE, 5/16-18 X 1", YZ, GR5 |
| 15 | 8 | F-2122 | FHCS, 5/16-18 X 1-1/4", YZ, GR5, FULL THD |
| 16 | 5 | F-2151 | NUT, 3/8-16 NYLOC, FLANGED, YZ |
| 17 | 5 | F-2222 | FHCS, 3/8-16 X 5-1/2", YZ, GR5 |
| 18 | 4 | F-2234 | CARRIAGE BOLT, 5/16-18 X 3" FULL THREAD |
| 19 | 2 | F-2250 | CLIP, FIR TREE, 1/4" X 1", BLACK NYLON |
| 20 | 5 | H-2768 | ROLLER, 3-3/4 DIA. X 4" |
| 21 | 1 | H-2938 | PLATE, ROLLER BRACKET |
| 22 | 1 | H-2939 | PLATE, ROLLER BRACKET |
| 23 | 2 | H-2959 | WEAR PAD |
| 24 | 2 | P-10935 | DECAL, "WARNING ROTATING DRIVE" |
| 25 | 1 | P-10941 | DECAL, "DANGER ROTATING BLADES" |
| 26 | 1 | P-11932 | DECK BELT ROUTING |
| 27 | 1 | P-11952 | DECAL, DECK SIZE, 60 |
| 28 | 1 | P-12706 | WARNING DECAL, DISCHARGE CHUTE |
| 29 | 4 | F-1009-02 | WASHER, FLAT |



| ITEM # | QTY | PART # | DESCRIPTION |
|--------|-----|-----------|---------------------------------------|
| 1 | 1 | 714-112P | HINGE, DECK CHUTE |
| 2 | 2 | F-1009-02 | WASHER, FLAT |
| 3 | 6 | F-2063 | NUT, 5/16-18, NYLOC, FLANGED, YZ |
| 4 | 4 | F-2066 | BOLT, CARRIAGE, 5/16-18 X 1", YZ, GR5 |
| 5 | 2 | F-2120 | FHCS, 5/16-18 X 3/4", YZ, GR5 |
| 6 | 1 | H-2723 | CHUTE, DISCHARGE, SMALL |
| 7 | 1 | H-2946 | DECK CHUTE |
| 8 | 1 | P-13266 | DECAL, MISSING CHUTE |

DECK SPINDLE ASSEMBLY {D-3917}

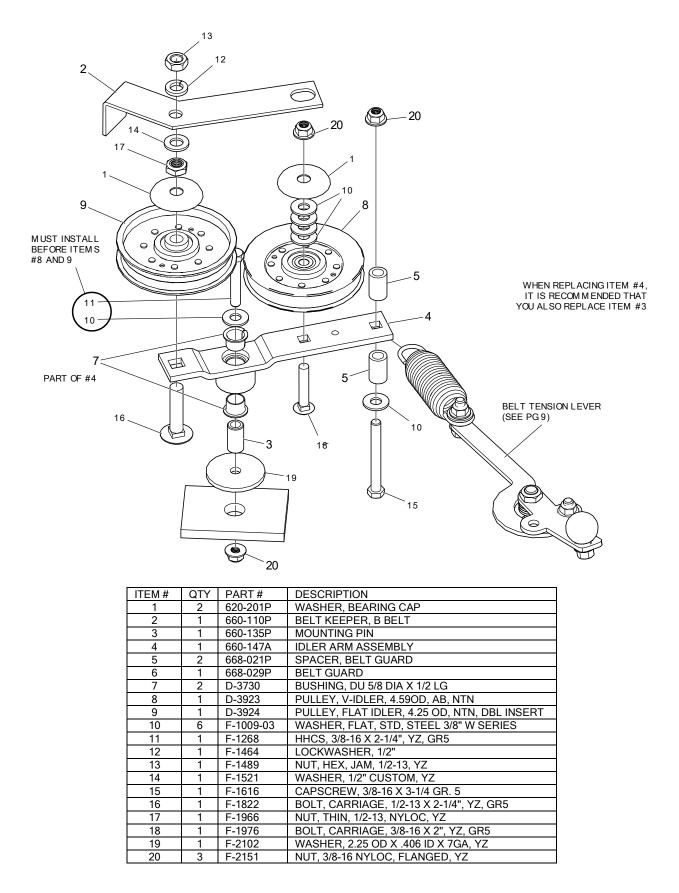
PARTS MARKED "*" ARE PART

| | 13* TORQUE TO 75 FT/LBS | OF COM PLETE ASS'Y D-3917 |
|---|-------------------------|---------------------------|
| | 4* | |
| | T | |
| | 7 | |
| BLADE PARTNUMBERS | | |
| 42" & 60" DECKS | | |
| | 5* | |
| H-2885 HIGH LIFT W/O FUSION (STANDARD) H-2886 HIGH LIFT W/ FUSION H-2661 LOW LIFT | 6* | |
| H-2667 GATOR | 11* | |
| | | |
| H-2882 HIGH LIFT W/O FUSION (STANDARD) H-2659 LOW LIFT H-2665 GATOR | | |
| | 14 | |
| | 2* | |
| H-2883 HIGH LIFT W/O FUSION (STANDARD) H-2884 HIGH LIFT W/ FUSION H-2660 LOW LIFT | | |
| H-2666 GATOR | 3* | |
| | | |
| | 11* | |
| | | |
| | | |
| | 10* | |
| | | |
| | | |
| 16 | | |
| | | |
| | | |
| | | |
| TORQUE TO 100-120 FT/L | BS 12 1 | |
| | Ð | |

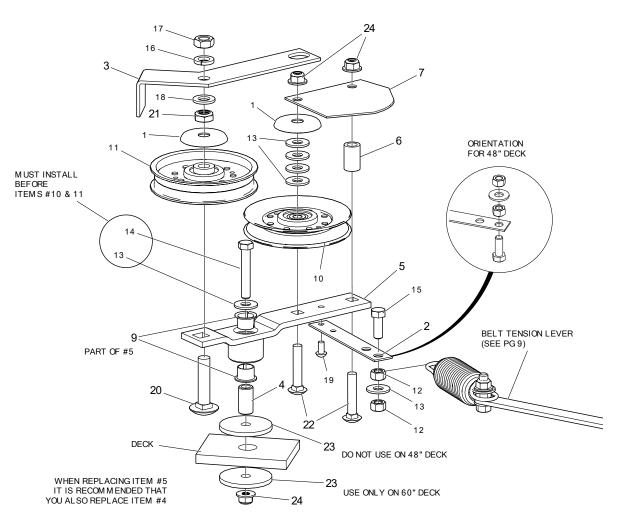
| ITEM # | QTY | PART # | DESCRIPTION |
|--------|-----|----------|------------------------------------|
| 1 | 1 | 660-099P | WASHER, BLADE, 5/8 |
| 2 | 1 | | SPINDLE HOUSING |
| 3 | 1 | | SPINDLE SPACER |
| 4 | 1 | D-3990 | SPINDLE HARD WASHER |
| 5 | 1 | D-3989 | SPINDLE OUTER SPACER |
| 6 | 1 | D-3991 | SPINDLE RETAINING RING |
| 7 | 1 | D-3918 | PULLEY, 5.195, A-B, 42" & 60" DECK |
| 8 | 1 | D-3919 | PULLEY, 4.039, A-B, 48" DECK |
| 9 | 1 | D-3920 | PULLEY, 4.513, A-B, 54" DECK |
| 10 | 1 | D-3961 | SPINDLE SHAFT |
| 11 | 2 | D-3058 | SPINDLE BRG |
| 12 | 1 | F-2073 | HHCS, 5/8-11 X 1-1/2", GR8, YZ |
| 13 | 1 | F-2143 | FHCS, 1/2-13 X 1", YZ, GR5 |

| - | | | |
|--------|-----|--------|--|
| ITEM # | QTY | PART # | DESCRIPTION |
| 14 | 4 | F-2147 | FHCS, 3/8-16 X 1-1/2", YZ, GR5 |
| 15 | 4 | F-2151 | NUT, 3/8-16 NYLOC, FLANGED, YZ |
| 16 | 1 | H-2882 | BLADE, HL, 16.928, 48 (STANDARD) |
| - | 1 | H-2883 | BLADE, HL, 18.375, 54 (STANDARD) |
| - | 1 | H-2885 | BLADE, HL, 20.953, 42 & 60 (STANDARD) |
| - | 1 | H-2884 | BLADE, HL FUSION, 18.375, 54 |
| - | 1 | H-2886 | BLADE, HL FUSION, 20.953, 42 & 60 |
| - | 1 | H-2659 | BLADE, 16.928 X .63, LOW LIFT, 48 |
| - | 1 | H-2660 | BLADE, 18.375 X .63, LOW LIFT, 54 |
| - | 1 | H-2661 | BLADE, 20.953 X .63, LOW LIFT, 42 & 60 |
| - | 1 | H-2665 | BLADE, 16.928 X .63, GATOR, 48 |
| - | 1 | H-2666 | BLADE, 18.375 X .63, GATOR, 54 |
| - | 1 | H-2667 | BLADE, 20.86 X .63, GATOR, 42 & 60 |

DOUBLE IDLER DRIVE BELT IDLER 42" DECK

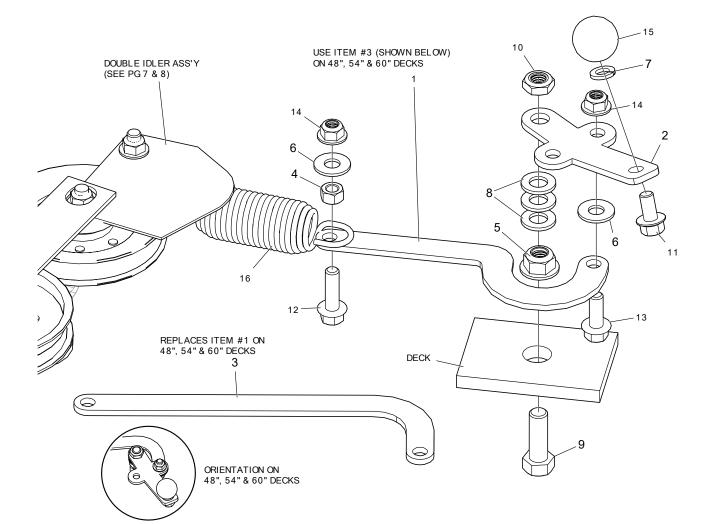


DOUBLE IDLER DRIVE BELT IDLER 48", 54" & 60" DECK



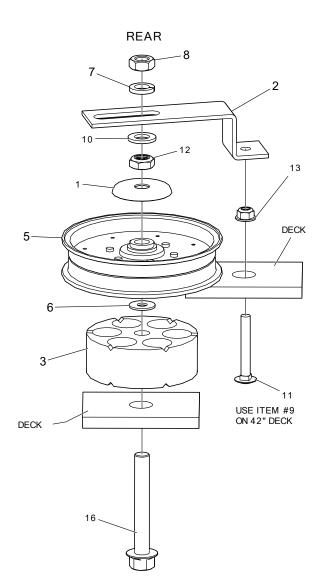
| ITEM # | QTY | PART # | DESCRIPTION |
|--------|-----|-----------|--|
| 1 | 2 | 620-201P | WASHER, BEARING CAP |
| 2 | 1 | 660-081P | EXTENSION, SPRING |
| 3 | 1 | 660-110P | BELT KEEPER, B BELT |
| 4 | 1 | 660-135P | MOUNTING PIN |
| 5 | 1 | 660-147A | IDLER ARM ASSEMBLY |
| 6 | 1 | 668-021P | SPACER, BELT GUARD |
| 7 | 1 | 714-183P | BELT GUARD, 54" |
| 9 | 2 | D-3730 | BUSHING, DU 5/8 DIA X 1/2 LG |
| 10 | 1 | D-3923 | PULLEY, V-IDLER, 4.59OD, AB, NTN |
| 11 | 1 | D-3924 | PULLEY, FLAT IDLER, 4.25 OD, NTN, DBL INSERT |
| 12 | 2 | F-1005-03 | NUT, 3/8-16, CENTERLOCK, YZ, GR5 |
| 13 | 6 | F-1009-03 | WASHER, FLAT, 3/8, YZ |
| 14 | 1 | F-1268 | HHCS, 3/8-16 X 2-1/4", YZ, GR5 |
| 15 | 1 | F-1394 | HHCS,3/8-16NC X 1", GR.5, YELLOW PLATED |
| 16 | 1 | F-1464 | LOCKWASHER, 1/2" |
| 17 | 1 | F-1489 | NUT, HEX, JAM, 1/2-13, YZ |
| 18 | 1 | F-1521 | WASHER, 1/2" CUSTOM, YZ |
| 19 | 1 | F-1733 | DRIVE SCREW, 1/4" X 1/2", RND HD |
| 20 | 1 | F-1822 | BOLT, CARRIAGE, 1/2-13 X 2-1/4", YZ, GR5 |
| 21 | 1 | F-1966 | NUT, THIN, 1/2-13, NYLOC, YZ |
| 22 | 2 | F-1976 | BOLT, CARRIAGE, 3/8-16 X 2", YZ, GR5 |
| 23 | 2 | F-2102 | WASHER, 2.25 OD X .406 ID X 7GA, YZ |
| 24 | 3 | F-2151 | NUT, 3/8-16 NYLOC, FLANGED, YZ |

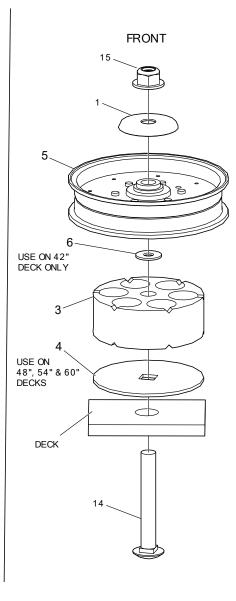
BELT TENSION LEVER



| ITEM # | QTY | PART # | DESCRIPTION |
|--------|-----|-----------|---|
| 1 | 1 | 660-031P | BELT TIGHTENER ARM |
| 2 | 1 | 660-184P | HANDLE, BELT TENSIONER |
| 3 | 1 | 714-180P | BELT TENSION ARM |
| 4 | 1 | F-1005-03 | NUT, 3/8-16, CENTERLOCK, YZ, GR5 |
| 5 | 1 | F-2152 | NUT, 1/2-13, NYLOC, FLANGED, YZ |
| 6 | 2 | F-1009-03 | WASHER, FLAT, STD, STEEL 3/8" W SERIES |
| 7 | 1 | F-1019-03 | LOCKWASHER, HVY, 3/8, YZ |
| 8 | 3 | F-1521 | WASHER, 1/2" CUSTOM, YZ |
| 9 | 1 | F-1526 | HHCSCREW, 1/2-13 UNC X 1-1/2 GR. 5 YELLOW PLATED |
| 10 | 1 | F-1966 | NUT, THIN, 1/2-13, NYLOC, YZ |
| 11 | 1 | F-2124 | FHCS, 3/8-16 X 3/4", YZ, GR5 |
| 12 | 1 | F-2125 | FHCS, 3/8-16 X 1-1/4", YZ, GR5 |
| 13 | 1 | F-2141 | FHCS, 3/8-16 X 1", YZ, GR5 |
| 14 | 2 | F-2151 | NUT, 3/8-16 NYLOC, FLANGED, YZ |
| 15 | 1 | H-2405 | BALL, 1-1/4",3/8-16THRD, BLK THERMOPLASTIC STEEL INSERT |
| 16 | 1 | H-2619 | SPRING, 5 X 1-1/2, TAPERED ENDS |

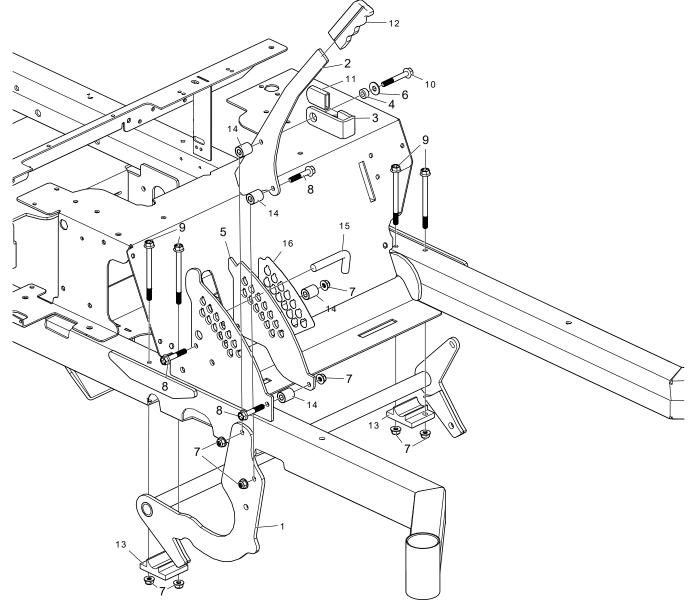
FIXED IDLER ASSEMBLIES





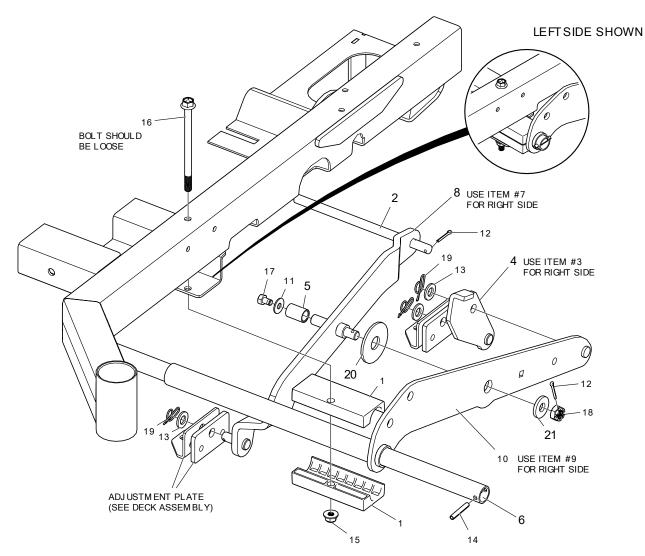
| ITEM # | QTY | PART # | DESCRIPTION |
|--------|-----|-----------|--|
| 1 | 2 | 620-201P | WASHER, BEARING CAP |
| 2 | 1 | 660-114P | BELT KEEPER, SINGLE END |
| 3 | 2 | 660-148P | SPACER, IDLER MOUNT |
| 4 | 1 | 660-207P | WASHER, 1/2" CARRIAGE BOLT |
| 5 | 2 | D-3904 | PULLEY, FLAT IDLER, 5" |
| 6 | 2 | f-1009-05 | WASHER, FLAT, 1/2, YZ |
| 7 | 1 | F-1464 | LOCKWASHER, 1/2" |
| 8 | 1 | F-1489 | NUT, HEX, JAM, 1/2-13, YZ |
| 9 | 1 | F-1518 | CAPSCREW, 5/16-18 X 2-1/2 F.T. ZINC PLATED GR2 |
| 10 | 1 | F-1521 | WASHER, 1/2" CUSTOM, YZ |
| 11 | 1 | F-1707 | CARRIAGE BOLT, 5/16-18 X 2-1/4 ZINC PLATED |
| 12 | 1 | F-1966 | NUT, THIN, 1/2-13, NYLOC, YZ |
| 13 | 1 | F-2063 | NUT, 5/16-18, NYLOC, FLANGED, YZ |
| 14 | 1 | F-2106 | BOLT, CARRIAGE, 1/2-13 X 3-1/2", YZ, GR5 |
| 15 | 1 | F-2152 | NUT, 1/2-13 NYLOC, FLANGED, YZ |
| 16 | 1 | F-2269 | FHCS, 1/2-13 X 3-3/4", YZ GR8 |

DECK LIFT HANDLE ASSEMBLY & RELATED PARTS

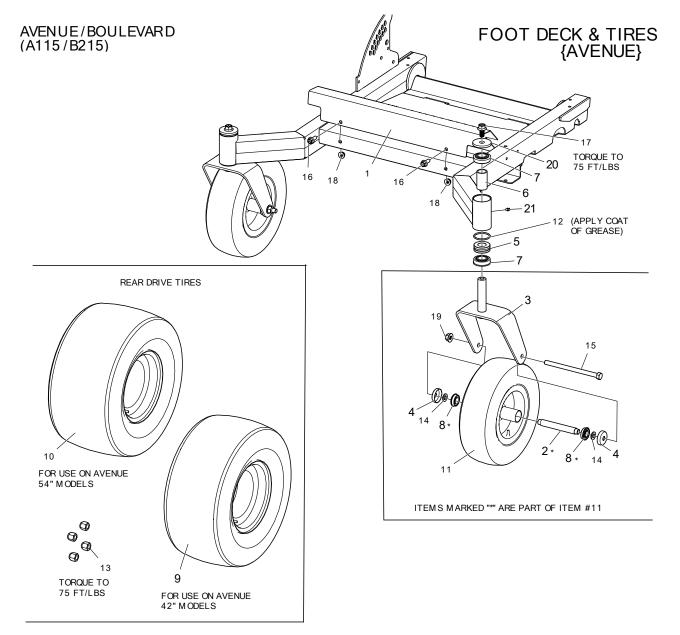


| | | 1 | |
|--------|-----|-----------|----------------------------------|
| ITEM # | QTY | PART # | DESCRIPTION |
| 1 | 1 | 714-049W | WLDT, LIFT HANDLE |
| 2 | 1 | 714-364P | PLT, CUT HT LEVER |
| 3 | 1 | 720-041P | PLATE, CATCH |
| 4 | 1 | 720-042P | SPACER, LATCH PIVOT |
| 5 | 1 | 721-012P | PLT, HEIGHT ADJUST, INSIDE |
| 6 | 1 | F-1009-02 | WASHER, FLAT |
| 7 | 8 | F-2063 | NUT, 5/16-18, NYLOC, FLANGED, YZ |
| 8 | 3 | F-2123 | FHCS, 5/16-18 X 1-3/4", YZ, GR5 |
| 9 | 4 | F-2220 | FHCS, 5/16-18 X 4", YZ, GR5 |
| 10 | 1 | F-2248 | FHCS, 5/16-18 X 2-1/4", YZ, GR8 |
| 11 | 1 | H-1850 | GRIP, VINYL |
| 12 | 1 | H-1926 | 1/4" X 1" HANDLE GRIP |
| 13 | 2 | H-2960 | HANGER BEARING |
| 14 | 4 | H-2963 | SPACER, HANDLE |
| 15 | 1 | H-3013 | DECK HEIGHT PIN |
| 16 | 1 | P-13271 | DECAL, 4-1/2" DECK HEIGHT |

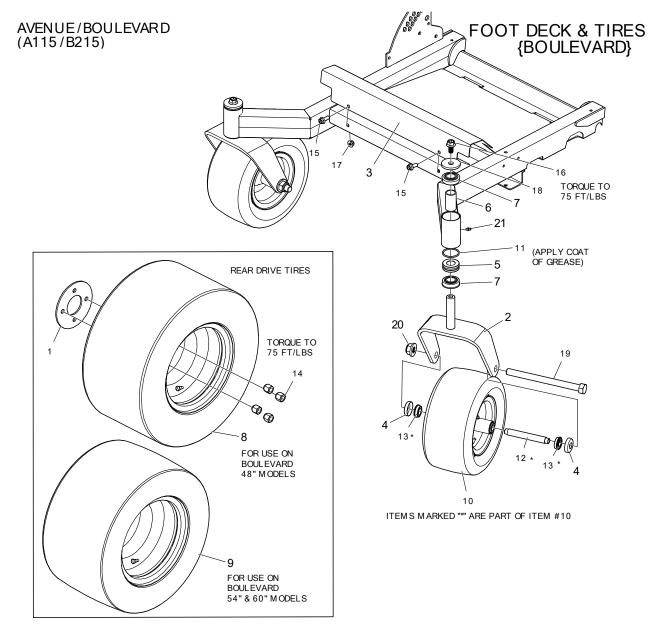
DECK SCISSOR LIFT ASSEMBLY & RELATED PARTS



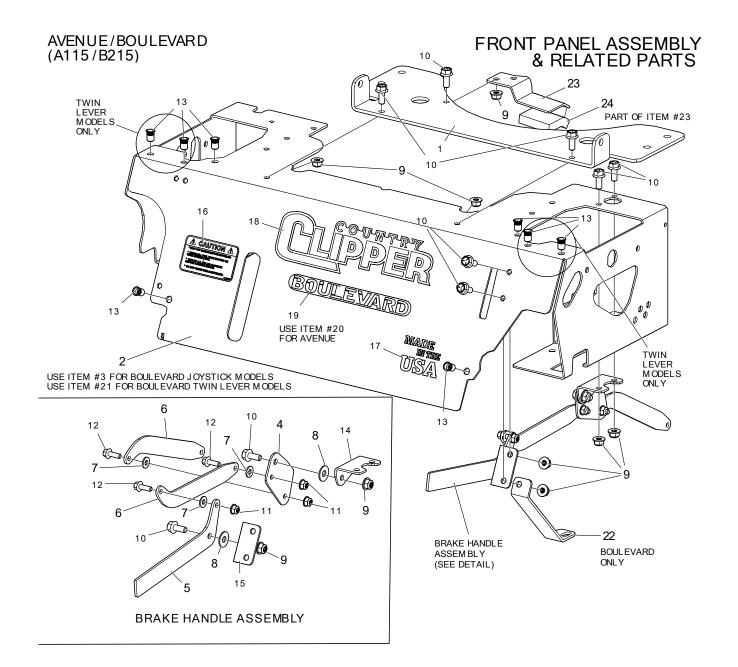
| ITEM # | QTY | PART # | DESCRIPTION |
|--------|-----|-----------|---|
| 1 | 4 | 714-028P | BEARING, DECK PIVOT |
| 2 | 1 | 714-045P | PIN, REAR STOP |
| 3 | 1 | 714-207W | WLDT, DROP LINK, RH |
| 4 | 1 | 714-208W | WLDT, DROP LINK, LH |
| 5 | 2 | 714-260P | SLEEVE, ROLLER |
| 6 | 1 | 714-273P | PIN, DECK HINGE |
| 7 | 1 | 720-024W | WLDT, SCISSOR BAR, R |
| 8 | 1 | 720-025W | WLDT, SCISSOR BAR, L |
| 9 | 1 | 720-029W | WLDT, DECK MOUNT, R |
| 10 | 1 | 720-030W | WLDT, DECK MOUNT, L |
| 11 | 2 | F-1009-02 | WASHER, FLAT |
| 12 | 4 | F-1491 | COTTER PIN, 1/81X |
| 13 | 6 | F-1521 | WASHER, 1/2" CUSTOM, YZ |
| 14 | 2 | F-2009 | ROLL PIN, SPIROL, 1/4 X 1-1/2" |
| 15 | 2 | F-2151 | NUT, 3/8-16 NYLOC, FLANGED, YZ |
| 16 | 2 | F-2193 | FHCS, 3/8-16 X 5-1/2", YZ, GR5 |
| 17 | 2 | F-2223 | HHCS, 5/16-18 X 1/2", NY PATCH, ZINC, GR5 |
| 18 | 2 | F-2236 | CASTLE NUT, 1/2-20 |
| 19 | 6 | H-2239 | 1/2" RUE RING |
| 20 | 2 | H-3038 | SPACER, SCISSOR |
| 21 | 2 | H-3039 | WASHER, SPECIAL, 1/2" X 1-1/4 |



| ITEM # | QTY | PART # | DESCRIPTION |
|--------|-----|-----------|---|
| 1 | 1 | 714-046P | PLATE, FLOOR |
| 2 | 2 | 714-225P | SPACER, CASTER BEARING |
| 3 | 2 | 714-227W | WLDT, CASTER YOKE |
| 4 | 4 | 714-277P | CAP, BEARING, SMALL |
| 5 | 2 | 720-047P | DRAG RING – SERIAL RANGE: 21286001 - 22074999 |
| - | 2 | 720-135P | DRAG RING, (FOR 5MM O-RING) – SERIAL RANGE: 22075001 - |
| 6 | 2 | 720-048P | SPACER, BEARING, CASTER |
| 7 | 4 | D-2008-02 | BEARING, SPD, SF-16-32 |
| 8 | 4 | D-3432 | BEARING, 5/8 I.D. X 1-3/8 O.D. |
| 9 | 2 | D-4028 | TIRE, 18 X 8.5-8 TURFMASTER, BLACK |
| 10 | 2 | D-4029 | TIRE, 18 X 9.50-8, TURF MASTER, BLACK |
| 11 | 2 | D-4027 | TIRE ASSY, 13 X 5-6, BLACK, SM BEARING, SMOOTH |
| 12 | 2 | D-3969 | O-RING, 70 DURO NITRILE – SERIAL RANGE: 21286001 - 22074999 |
| - | 2 | D-4190 | O-RING, 5MM X 44MM I.D. – SERIAL RANGE: 22075001 - |
| 13 | 8 | F-1499 | LUG NUT, 1/2-20, YZ |
| 14 | 4 | F-1521 | WASHER, 1/2" CUSTOM, YZ |
| 15 | 2 | F-1663 | HHCS, 1/2-13 X 7-1/2", YZ, GR5 |
| 16 | 2 | F-2141 | FHCS, 3/8-16 X 1", YZ, GR5 |
| 17 | 2 | F-2143 | FHCS, 1/2-13 X 1", YZ, GR5 |
| 18 | 2 | F-2151 | NUT, 3/8-16 NYLOC, FLANGED, YZ |
| 19 | 2 | F-2152 | NUT, 1/2-13 NYLOC, FLANGED, YZ |
| 20 | 2 | F-2179 | WASHER, CASTER, .531 ID X 2.25 OD X .25THK, YZ |
| 21 | 2 | H-1056 | 1/4" GREASE FITTING |



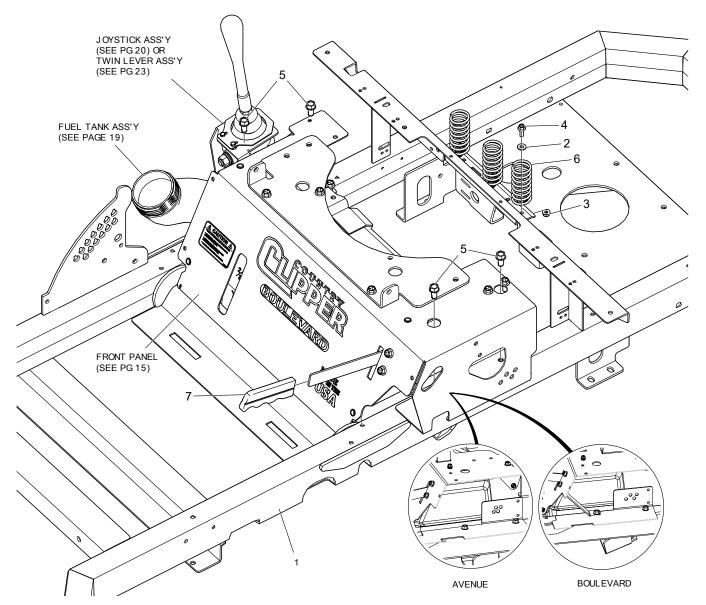
| ITEM # | QTY | PART # | DESCRIPTION |
|--------|-----|-----------|---|
| 1 | 2 | 659-092P | WHEEL BACKING PLATE |
| 2 | 2 | 714-219W | WLDT, CASTER YOKE |
| 3 | 1 | 714-046P | PLATE, FLOOR |
| 4 | 4 | 714-252P | CAP, BEARING, SMALL, 3/4" |
| 5 | 2 | 720-047P | DRAG RING – SERIAL RANGE: 21286001 - 21353999 |
| - | 2 | 720-135P | DRAG RING, (FOR 5MM O-RING) – SERIAL RANGE: 21354001 - |
| 6 | 2 | 720-048P | SPACER, BEARING, CASTER |
| 7 | 4 | D-2008-02 | BEARING, SPD, SF-16-32 |
| 8 | 2 | D-4031 | TIRE ASSY, 20 X 10-10, BLACK |
| 9 | 2 | D-4032 | TIRE ASSY 20 X 12-10, BLACK |
| 10 | 2 | D-4030 | TIRE ASSY, 13 X 6.5-6, BLACK, SM BEARING, SMOOTH |
| 11 | 2 | D-3969 | O-RING, 70 DURO NITRILE – SERIAL RANGE: 21286001 - 21353999 |
| - | 2 | D-4190 | O-RING, 5MM X 44MM I.D. – SERIAL RANGE: 21354001 - |
| 12 | 2 | D-3977 | SPACER FOR D-4030 |
| 13 | 4 | D-3978 | BEARING FOR D-4030 |
| 14 | 8 | F-1499 | LUG NUT, 1/2-20, YZ |
| 15 | 2 | F-2141 | FHCS, 3/8-16 X 1", YZ, GR5 |
| 16 | 2 | F-2143 | FHCS, 1/2-13 X 1", YZ, GR5 |
| 17 | 2 | F-2151 | NUT, 3/8-16 NYLOC, FLANGED, YZ |
| 18 | 2 | F-2179 | WASHER, CASTER, .531 ID X 2.25 OD X .25THK, YZ |
| 19 | 2 | F-2194 | HHCS, 3/4-10 X 9-1/2", YZ, GR5 |
| 20 | 2 | F-2195 | NUT, FLANGE NYLOC, YZ |
| 21 | 2 | H-1056 | 1/4" GREASE FITTING |



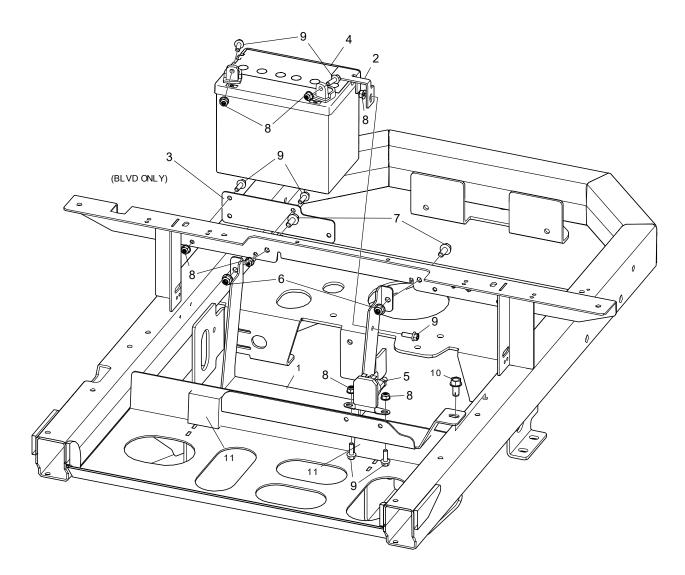
| ITEM # | QTY | PART # | DESCRIPTION |
|--------|-----|-----------|----------------------------------|
| 1 | 1 | 720-113P | PLATE, BASE, SEAT MOUNT |
| 2 | 1 | 720-125A | FRONT PANEL W/ DECALS, AVE, JS |
| 3 | 1 | 720-127A | FRONT PANEL W/ DECALS, BLVD, JS |
| 4 | 1 | 714-345P | CRANK PLATE, PARK BRAKE |
| 5 | 1 | 714-346P | HANDLE, PARK BRAKE |
| 6 | 2 | 714-349P | BAR, LINK, PARK BRAKE |
| 7 | 3 | F-1009-01 | WASHER, FLAT STD, STEEL, 1/4" YZ |
| 8 | 2 | F-1009-02 | WASHER, FLAT |
| 9 | 9 | F-2063 | NUT, 5/16-18, NYLOC, FLANGED, YZ |
| 10 | 9 | F-2120 | FHCS, 5/16-18 X 3/4", YZ, GR5 |
| 11 | 3 | F-2132 | NUT, 1/4-20 NYLOC, FLANGED, YZ |
| 12 | 3 | F-2162 | FHCS, 1/4-20 X 3/4", YZ, GR5 |

| ITEM # | QTY | PART # | DESCRIPTION |
|--------|-----|----------|---------------------------------------|
| 13 | 8 | F-2229 | NUT, RIVET, 1/4-20, .027165 MAT'L THK |
| 14 | 1 | H-2934 | PIVOT, BRAKE CRANK |
| 15 | 1 | H-2935 | PLATE, BRAKE HANDLE |
| 16 | 1 | P-12557 | DECAL, "CAUTION FUEL" |
| 17 | 1 | P-13000 | DECAL, MADE IN THE USA |
| 18 | 1 | P-13312 | DECAL, LOGO, CHROME w/BLK, LG |
| 19 | 1 | P-13314 | DECAL, BOULEVARD |
| 20 | 1 | P-13313 | DECAL, AVENUE |
| 21 | 1 | 720-128A | FRONT PANEL W/ DECALS, BLVD, TS |
| 22 | 1 | 714-351P | BRACE, FRONT PANEL |
| 23 | 1 | 714-444A | TANK STOP - FOAM PADDED |
| 24 | 1 | H-2990 | NEOPRENE FOAM W/ (ADHESIVE) 1/2" |

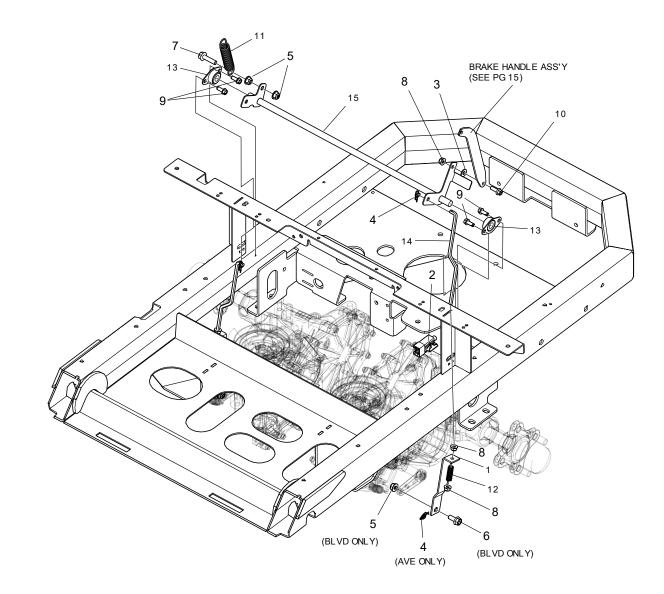
FRONT PANEL ASSEMBLY & RELATED PARTS (CON'T)



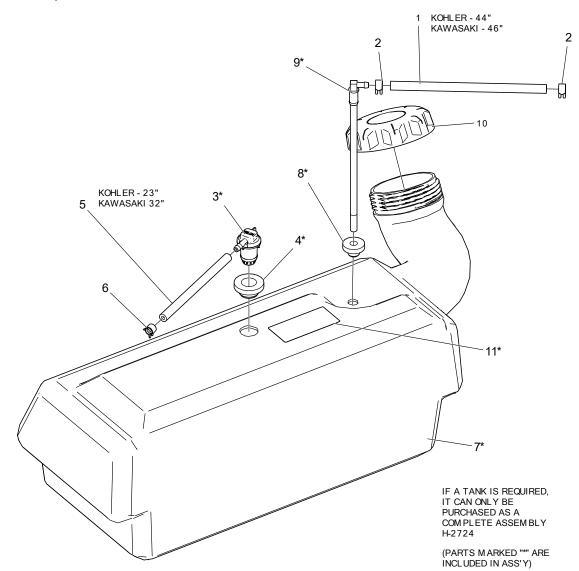
| ITEM # | QTY | PART # | DESCRIPTION |
|--------|-----|-----------|---|
| 1 | 1 | H-3195 | WLDT, FRAME, FIXED FRONT END |
| 2 | 3 | F-1009-01 | WASHER, FLAT STD, STEEL, 1/4" YELLOW PLATED |
| 3 | 3 | F-2132 | NUT, 1/4-20 NYLOC, FLANGED, YZ |
| 4 | 3 | F-2162 | FHCS, 1/4-20 X 3/4", YZ, GR5 |
| 5 | 4 | F-2219 | HFCS, 3/8-16 X 3/4", CZ, THD FORMING |
| 6 | 3 | H-1920 | SPRING, SEAT |
| 7 | 1 | H-1926 | 1/4" X 1" HANDLE GRIP |



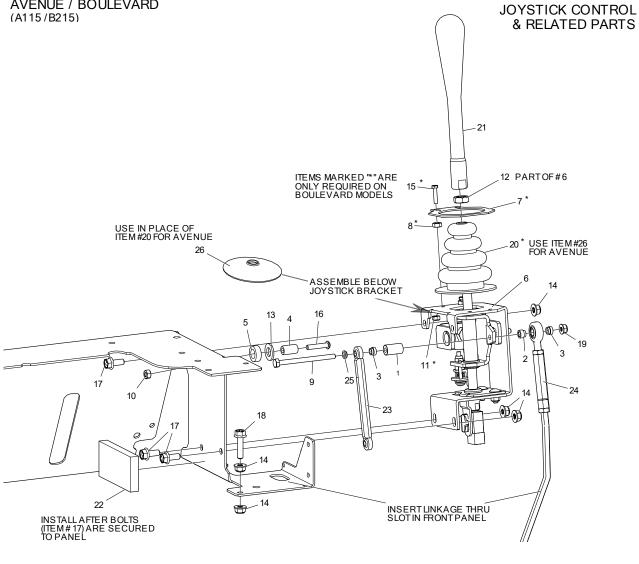
| ITEM # | QTY | PART # | DESCRIPTION |
|--------|-----|----------|---|
| 1 | 1 | 714-034P | BOX, BATTERY |
| 2 | 1 | 714-430P | PLT, BATTERY HOLD DOWN |
| 3 | 1 | 721-029P | PLT, TANK MOUNT |
| 4 | 1 | E-6604 | BATTERY, 12V, 150CCA |
| 5 | 1 | E-6612 | SOLENOID, 12V STARTER, 4 TERM, UNSEALED |
| 6 | 2 | F-2063 | NUT, 5/16-18, NYLOC, FLANGED, YZ |
| 7 | 2 | F-2120 | FHCS, 5/16-18 X 3/4", YZ, GR5 |
| 8 | 7 | F-2132 | NUT, 1/4-20 NYLOC, FLANGED, YZ |
| 9 | 7 | F-2162 | FHCS, 1/4-20 X 3/4", YZ, GR5 |
| 10 | 1 | F-2219 | HFCS, 3/8-16 X 3/4", CZ, THD FORMING |
| 11 | 2 | H-2990 | WEATHER-RESISTANT NEOPRENE FOAM (ADHESIVE) 1/2" |



| ITEM # | OTV | | DESCRIPTION |
|---------|-----|-----------|---|
| IIEIVI# | QTY | PART # | DESCRIPTION |
| 1 | 2 | 659-159P | BRAKE LINK |
| 2 | 1 | E-6692 | PLUNGER SWITCH, RAIL MOUNT |
| 3 | 1 | F-1009-01 | FLAT WASHER, 1/4", YZ |
| 4 | 4 | F-1492 | RUE RING, 5/16 |
| 5 | 4 | F-2063 | NUT, 5/16-18, NYLOC, FLANGED, YZ |
| 6 | 2 | F-2120 | FHCS, 5/16-18 X 3/4", YZ, GR5 |
| 7 | 1 | F-2122 | FHCS, 5/16-18 X 1-1/4", YZ, GR5, FULL THD |
| 8 | 5 | F-2132 | NUT, 1/4-20 NYLOC, FLANGED, YZ |
| 9 | 4 | F-2134 | HFCS, 1/4-20 X 0.625", YZ, SELF TAPPING |
| 10 | 1 | F-2162 | FHCS, 1/4-20 X 3/4", YZ, GR5 |
| 11 | 1 | H-1635 | SPRING, EXT, 3/4" OD X 4" OAL |
| 12 | 2 | H-1637 | COMPRESSION SPRING, .045 X .420 X 1.25 |
| 13 | 2 | H-2921 | FLANGE BEARING-0.500" |
| 14 | 2 | H-2924 | BRAKE LINK ROD |
| 15 | 1 | H-2953 | WLDT, PARK BRAKE |

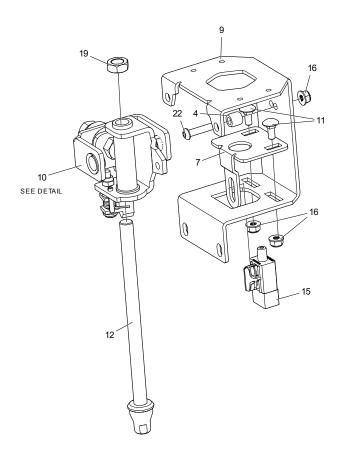


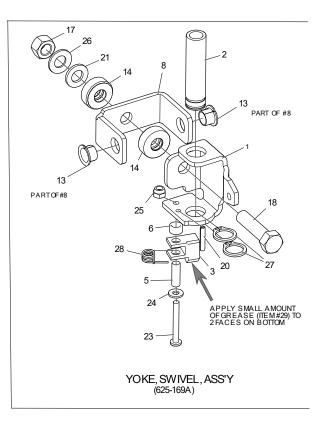
| ITEM # | QTY | PART # | DESCRIPTION |
|--------|-----|---------|--------------------------------------|
| 1 | 1 | H-1648 | FUEL LINE, 1/2" O.D., 1/4" I.D. |
| 2 | 2 | H-1687 | 1/2 O.D. HOSE SPRING CLAMP |
| 3 | 1 | H-2678 | KELCH REMOTE VENT |
| 4 | 1 | H-2679 | KELCH REMOTE VENT GROMMET |
| 5 | 1 | H-2697 | HOSE, FUEL LINE .188 ID X .406 OD |
| 6 | 1 | H-2698 | CLAMP, .406 OD FUEL LINE |
| 7 | 1 | H-2724 | ASSEMBLY, FUEL TANK, SMALL |
| 8 | 1 | H-2741 | GROMMET, PICK UP TUBE (DAPCO #12240) |
| 9 | 1 | H-2742 | PICK UP TUBE (DAPCO INDUSTRIES) |
| 10 | 1 | H-2743 | RATCHET CAP, W/TETHER, 3.5 DIA |
| 11 | 1 | P-12922 | VENDOR SUPPLIED EPA CERT. LABEL |



| ITEM # | QTY | PART # | DESCRIPTION |
|--------|-----|-----------|---|
| 1 | 1 | 625-100P | TUBE, PIVOT, JOYSTICK |
| 2 | 1 | 625-107P | BUSHING, .375 ROD END |
| 3 | 2 | 625-116P | BUSHING, .375 ROD END, SHORT |
| 4 | 1 | 625-119P | PIN, PIVOT, JS, LONG |
| 5 | 1 | 625-126P | SPACER, JOYSTICK PANEL |
| 6 | 1 | 714-455A | RH JOYSTICK ASSEMBLY |
| 7 | 1 | 720-038P | PLT, BOOT RETAINER |
| 8 | 2 | F-1011-01 | NUT, HEX, 1/4-20 UNC-2B YELLOW PLATED |
| 9 | 1 | F-1020-01 | CAPSCREW, 1/4-20 X 3-1/2", YZ, GR5 |
| 10 | 1 | F-1158 | NUT, CENTERLOCK, 1/4-20, YZ, GR5 |
| 11 | 2 | F-1448 | LOCKNUT, 10-32 NYLOC YELLOW PLTD |
| 12 | 1 | F-1462 | JAM NUT, 1/2-20, RH, YZ |
| 13 | 1 | F-1521 | WASHER, 1/2" CUSTOM, YZ |
| 14 | 5 | F-2063 | NUT, 5/16-18, NYLOC, FLANGED, YZ |
| 15 | 2 | F-2100 | HHMS, 10-32 X 7/8", CZ |
| 16 | 1 | F-2103 | SHCS, BUTTON HD, 1/4-20 X 1-1/4", CZ |
| 17 | 3 | F-2120 | FHCS, 5/16-18 X 3/4", YZ, GR5 |
| 18 | 1 | F-2122 | FHCS, 5/16-18 X 1-1/4", YZ, GR5, FULL THD |
| 19 | 1 | F-2132 | NUT, 1/4-20 NYLOC, FLANGED, YZ |
| 20 | 1 | H-1991 | JOY STICK BOOT |
| 21 | 1 | H-2964 | HANDLE, JOYSTICK |
| 22 | 1 | H-2990 | WEATHER-RESISTANT NEOPRENE FOAM (ADHESIVE) 1/2" |
| 23 | 1 | H-3025 | LINKAGE: UPPER: 1/4-28 X 5 |
| 24 | 1 | H-3198 | LINKAGE ASSEMBLY, JS |
| 25 | 1 | H-1989 | BUSHING BALL JOINT |
| 26 | 1 | H-2947 | BOOT, LOW PROFILE |

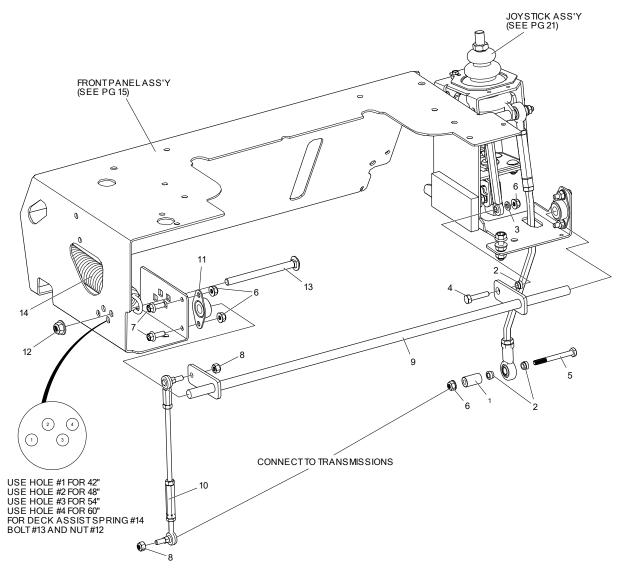
JOYSTICK ASSEMBLY {714-455A}





| ITEM # | QTY | PART # | DESCRIPTION |
|--------|-----|-----------|---|
| 1 | 1 | 625-096P | YOKE, SWIVEL, JOYSTICK |
| 2 | 1 | 625-099P | TUBE, GUIDE, CONTROL ROD |
| 3 | 1 | 625-103P | TAB, CAM DETENT |
| 4 | 1 | 625-106P | PIN, PIVOT, JS |
| 5 | 1 | 625-124P | TUBE-SPACER, DETENT CAM |
| 6 | 1 | 625-125P | SPACER, CAM DETENT |
| 7 | 1 | 724-114P | JOYSTICK NEUTRAL PLATE |
| 8 | 1 | 625-128A | PIVOT ASSEMBLY |
| 9 | 1 | 724-113P | JOYSTICK HOUSING |
| 10 | 1 | 625-169A | YOKE, SWIVEL ASSEMBLY |
| 11 | 2 | F-2155 | BOLT, CARRIAGE, 1/4-20 X 5/8", YZ, GR5 |
| 12 | 1 | 709-169A | ROD ASSEMBLY, SHORT, 1/2" |
| 13 | 2 | D-3784 | BUSHING, DU 1/2 DIA X 3/8 WIDE |
| 14 | 2 | D-3931 | THRUST BEARING |
| 15 | 1 | E-6692 | PLUNGER SWITCH, RAIL MOUNT |
| 16 | 3 | F-2132 | NUT, FLANGED, 1/4-20 w/NYLOC, YZ |
| 17 | 1 | F-1005-05 | NUT, 1/2-13, CENTERLOCK, YZ, GR5 |
| 18 | 1 | F-1293 | HHCS, 1/2-13 X 2", YZ, GR5 |
| 19 | 1 | F-1462 | JAM NUT, 1/2-20, RH, YZ |
| 20 | 1 | F-1503 | PIN, SPIROL 3/16 DIA X 1 X .010 THK |
| 21 | 1 | F-1521 | WASHER, 1/2" CUSTOM, YZ |
| 22 | 1 | F-2103 | SHCS, BUTTON HD, 1/4-20 X 1", CZ |
| 23 | 1 | F-2135 | SCREW, PANHEAD, PHILLIPS #12-24 X 1.75 CZ |
| 24 | 1 | F-2136 | WASHER, FLAT, #12 PLAIN, CZ |
| 25 | 1 | F-2137 | NUT, #12-24, NYLOCK |
| 26 | 1 | H-2704 | SPRING, BELLEVILLE, .50 X 1 X .073 |
| 27 | 2 | H-2705 | RING, RETAINING, .75 EXT. |
| 28 | 1 | H-2710 | SPRING, DETENT, JOYSTICK |
| 29 | 1 | C-6202 | GREASE, CHEVRON RYKOTAC GREASE EP |

JOYSTICK ASSEMBLY MOUNTING & RELATED PARTS

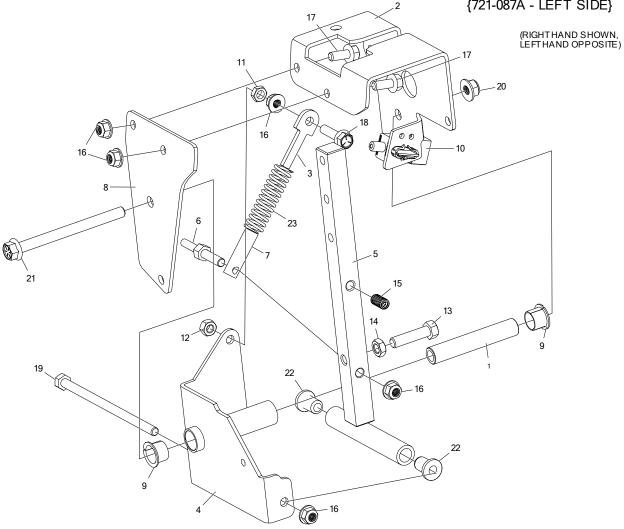


| ITEM # | QTY | PART # | DESCRIPTION |
|--------|-----|-----------|---|
| 1 | 1 | 625-100P | TUBE, PIVOT, JOYSTICK |
| 2 | 3 | 625-116P | BUSHING, .375 ROD END, SHORT |
| 3 | 1 | F-1019-01 | WASHER, LOCK, 1/4, YZ |
| 4 | 1 | F-1539 | HHCS, 1/4-20 X 1-1/4", YZ, GR5 |
| 5 | 1 | F-1703 | CAPSCREW, HEXHD 1/4-20 X 2-1/2" |
| 6 | 6 | F-2132 | NUT, 1/4-20 NYLOC, FLANGED, YZ |
| 7 | 4 | F-2162 | FHCS, 1/4-20 X 3/4", YZ, GR5 |
| 8 | 2 | F-2202 | NUT, 1/4-20, NYLOC, YZ |
| 9 | 1 | H-2954 | WLDT, JS PIVOT SHAFT |
| 10 | 1 | H-3021 | LINKAGE, CONTROL LOWER |
| 11 | 2 | H-2921 | FLANGE BRG., 0.500 |
| 12 | 1 | F-2151 | NUT, 3/8-16 NYLOC, FLANGED, YZ |
| 13 | 1 | F-2267 | BOLT, CARRIAGE, 3/8-16 X 4-1/2", YZ, GR5, PARTIAL THD |
| 14 | 1 | H-2900 | SPRING, DECK COUNTER BALANCE |

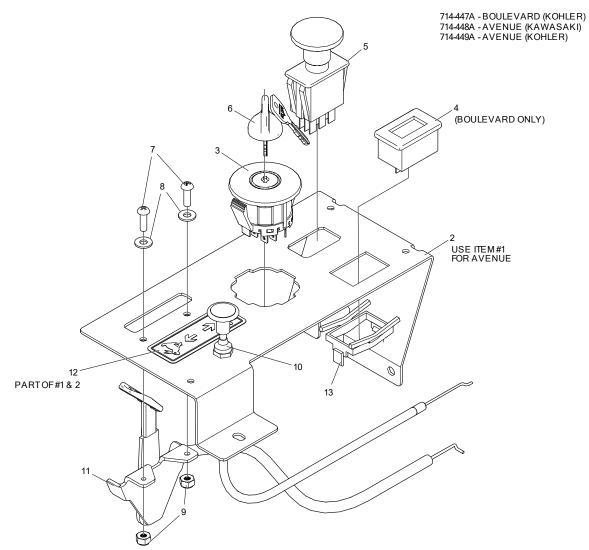
AVENUE / BOULEVARD TWIN LEVER CONTROL (A115/B215) & RELATED PARTS 15 2 8 INSTALL AFTER BOLT (ITEM #10) IS SECURED TO PANEL A Ĥ 14 - 12 -0 ۴ 6 FRONTPANELASS'Y (SEE PG 15) ~8 Þ b 13 0 5 10 -\$ ø 21 3 ß ź. -10 7 2 4 6 1/1 10 17 3 **A**) 17 A Æ 11 16 23 22 BRAKE ASS'Y (SEE PG 18) 23 USE HOLE #1 FOR 42" USE HOLE #2 FOR 48" USE HOLE #3 FOR 54" USE HOLE #4 FOR 60" FOR DECK ASSIST SPRING #23 BOLT #22 AND NUT #21 8 đ 18 0 7 6 20 19 R 0 Ð 010 R 21 13 TRANSMISSION (SEE PG 27) ŦŦŦ 6

| ITEM # | QTY | PART # | DESCRIPTION |
|--------|-----|-----------|--|
| 1 | 4 | 625-116P | BUSHING, .375 ROD END, SHORT |
| 2 | 2 | 659-375W | WLDT, DUAL LEVER |
| 3 | 2 | 720-053P | PLT, TWIN LEVER SUPPORT |
| 4 | 1 | 721-086A | ASSY, TS CONTROL, R |
| 5 | 1 | 721-087A | ASSY, TS CONTROL, L |
| 6 | 4 | F-1019-01 | WASHER, LOCK, 1/4, YZ |
| 7 | 4 | F-1716 | CAPSCREW HX 1/4-20 X 1-1/2 GR5, YZ |
| 8 | 12 | F-2063 | NUT, 5/16-18, NYLOC, FLANGED, YZ |
| 9 | 6 | F-2119 | FHCS, 1/4-20 X 3/4", YZ, GR5, LOCK PATCH |
| 10 | 6 | F-2120 | FHCS, 5/16-18 X 3/4", YZ, GR5 |
| 11 | 1 | F-2122 | FHCS, 5/16-18 X 1-1/4", YZ, GR5, FULL THD |
| 12 | 4 | F-2129 | FHCS, 5/16-18 X 1-1/2", YZ, GR5 |
| 13 | 4 | F-2132 | NUT, 1/4-20 NYLOC, FLANGED, YZ |
| 14 | 2 | F-2229 | NUT, RIVET, 1/4-20, OPEN END, .027165 MAT'L THK |
| 15 | 2 | H-2739 | GRIP, 15", CLOSED END |
| 16 | 2 | H-3037 | LINKAGE, OUTER, JS |
| 17 | 2 | H-2990 | WEATHER-RESISTANT NEOPRENE FOAM (ADHESIVE) 1/2" |
| 18 | 1 | 721-121P | BRACKET, DAMPER OFFSET, LH |
| 19 | 1 | 721-122P | BRACKET, DAMPER OFFSET, RH |
| 20 | 2 | F-2141 | FHCS, 3/8-16 X 1", YZ, GR5 |
| 21 | 3 | F-2151 | NUT, 3/8-16 NYLOC, FLANGED |
| 22 | 1 | F-2267 | BOLT, CARRIAGE, 3/8-16 X 4-1/2, YZ, GRD, PARTIAL THD |
| 23 | 1 | H-2900 | SPRING, DECK COUNTER BALANCE |

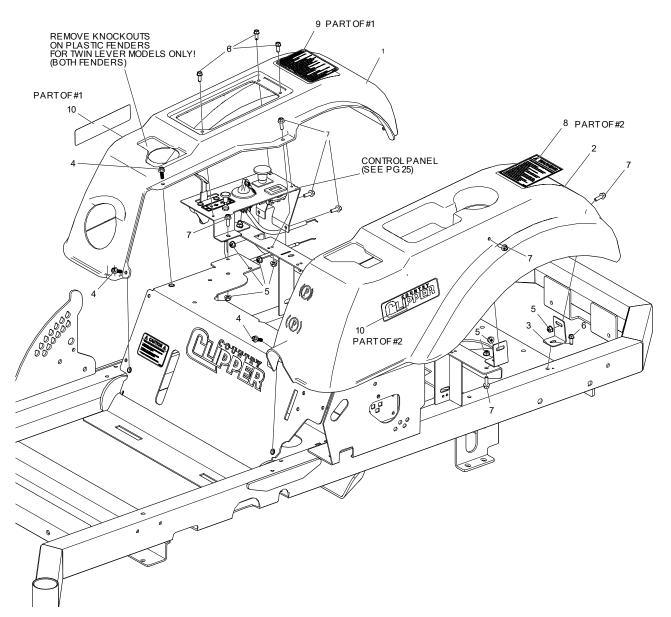
TWIN LEVER ASSEMBLY {721-086A - RIGHT SIDE} {721-087A - LEFT SIDE}



| ITEM # | QTY | PART # | DESCRIPTION |
|--------|-----|-----------|---|
| 1 | 1 | 714-074P | PIN, PIVOT, TWIN LEVER |
| 2 | 1 | 714-266P | HOUSING, TWIN LEVER, R |
| - | 1 | 714-269P | HOUSING, TWIN LEVER, L |
| 3 | 1 | 721-006P | SPRING GUIDE, TS |
| 4 | 1 | 721-088W | WLDT, TWIN LEVER PIVOT, R |
| - | 1 | 721-089W | PIVOT WELDMENT OVER-CENTER, L |
| 5 | 1 | 721-090W | WLDT, HANDLE BASE |
| 6 | 1 | 721-093P | PIN, SPRING OVER-CENTER |
| 7 | 1 | 721-094P | SPRING GUIDE, TS OVER-CENTER |
| 8 | 1 | 721-103P | PLT, TS HOUSING, R |
| - | 1 | 721-104P | PLT, TS HOUSING, L |
| 9 | 2 | D-3730 | BUSHING, DU 5/8 DIA X 1/2 LG |
| 10 | 1 | E-6692 | PLUNGER SWITCH, RAIL MOUNT |
| 11 | 1 | F-1011-02 | NUT, HEX 5/16-18 |
| 12 | 1 | F-1125 | NUT, CENTERLOCK, 5/16-18, YZ, GR5 |
| 13 | 1 | F-1306 | HHCS, 3/8-16 X 1-1/2", FULL THRD, CZ, GR5 |
| 14 | 1 | F-1486 | NUT, JAM, 3/8-16, YZ |
| 15 | 1 | F-1903 | SETSCREW, 3/8-16 X 3/4" W/ NYLON |
| 16 | 5 | F-2063 | NUT, 5/16-18, NYLOC, FLANGED, YZ |
| 17 | 2 | F-2120 | FHCS, 5/16-18 X 3/4", YZ, GR5 |
| 18 | 1 | F-2122 | FHCS, 5/16-18 X 1-1/4", YZ, GR5, FULL THD |
| 19 | 1 | F-2145 | HHCS, 5/16-18 X 6", YZ, GR8 |
| 20 | 1 | F-2151 | NUT, 3/8-16 NYLOC, FLANGED, YZ |
| 21 | 1 | F-2160 | FHCS, 3/8-16 X 4-1/2", YZ, GR5 |
| 22 | 2 | H-3009 | BUSHING, 0.313, NYLON, FLANGED |
| 23 | 1 | H-3079 | SPRING, TS OVER CENTER |

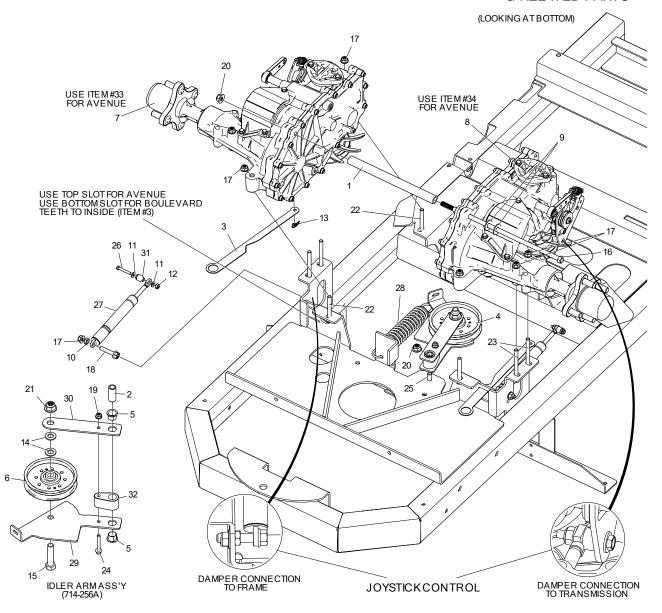


| ITEM # | QTY | PART # | DESCRIPTION |
|--------|-----|-----------|---|
| 1 | 1 | 714-456A | CONTROL PANEL W/ DECAL, AVENUE |
| 2 | 1 | 714-457A | CONTROL PANEL W/ DECAL, BOULEVARD |
| 3 | 1 | E-6717 | IGNITION SWITCH, 4 POSITION |
| 4 | 1 | E-5878 | HOUR METER |
| 5 | 1 | E-6403 | PTO SWITCH |
| 6 | 1 | E-6718 | KEY ASSEMBLY |
| 7 | 2 | F-1022-26 | MACHINE SCREW, RND, 10-32 X 5/8, SLOTTED, CZ |
| 8 | 2 | F-1071 | WASHER, FLAT #10, ZINC PLATED #10 SAE FLAT WASHER |
| 9 | 2 | F-1448 | LOCKNUT, 10-32 NYLOC YELLOW PLTD |
| 10 | 1 | H-2287 | CHOKE CABLE, 43-1/2" |
| 11 | 1 | H-2610 | THROTTLE CABLE, 38", KAWASAKI |
| - | 1 | H-2611 | THROTTLE CABLE, 57", KOHLER |
| 12 | 1 | P-13481 | DECAL, THROTTLE CONTROL |
| 13 | 1 | E-6369 | RETAINER CLIP |

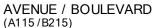


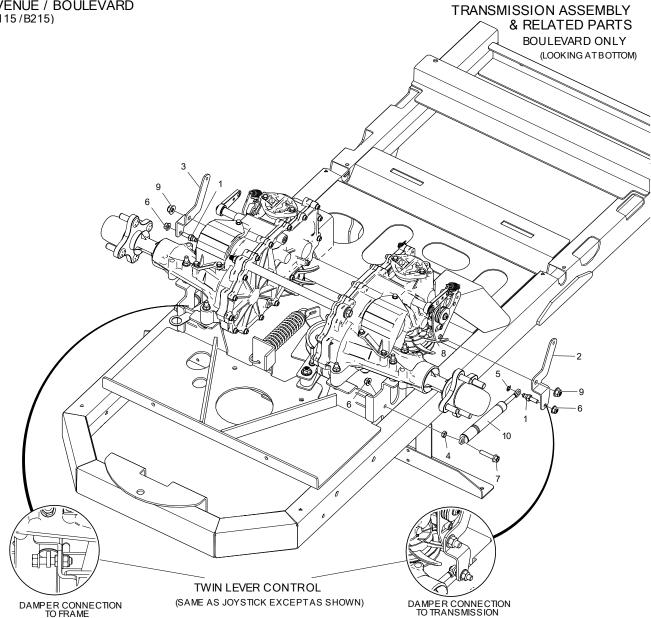
| ITEM # | QTY | PART # | DESCRIPTION |
|--------|-----|----------|--|
| 1 | 1 | 714-037A | COVER, WHEEL FENDER, RH |
| 2 | 1 | 714-038A | COVER, WHEEL FENDER, LH |
| 3 | 4 | 714-323P | TAB, FENDER MOUNT |
| 4 | 4 | F-2119 | FHCS, 1/4-20 X 3/4", YZ, GR5, LOCK PATCH |
| 5 | 12 | F-2132 | NUT, 1/4-20 NYLOC, FLANGED, YZ |
| 6 | 5 | F-2134 | HFCS, 1/4-20 X 0.625", YZ, SELF TAPPING |
| 7 | 12 | F-2162 | FHCS, 1/4-20 X 3/4", YZ, GR5 |
| 8 | 1 | P-11370 | DECAL, WARNING |
| 9 | 1 | P-13188 | DECAL, INSTRUCTIONS |
| 10 | 2 | P-13366 | DECAL, C/C LOGO, SM, VINYL |

TRANSMISSION ASSEMBLY & RELATED PARTS



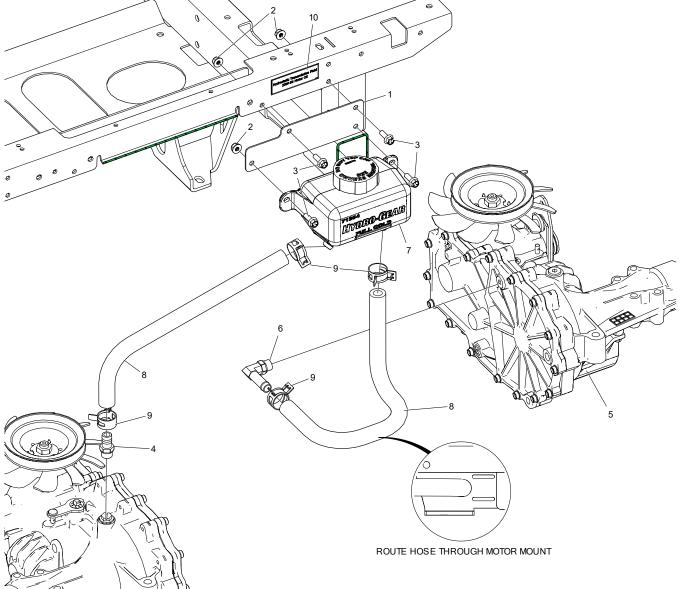
| ITEM # | QTY | PART # | DESCRIPTION | ITEM # | QTY | PART # | DESCRIPTION |
|--------|-----|-----------|--|--------|-----|-----------|------------------------------------|
| 1 | 1 | 659-173P | HYDRO BRACE ZT2800 (BOULEVARD) | | 10 | F-2063 | NUT, 5/16-18, NYLOC, FLANGED, YZ |
| - | 1 | 659-120P | HYDRO BRACE EZT (AVENUE) | 18 | 2 | F-2129 | FHCS, 5/16-18 X 1-1/2", YZ, GR5 |
| 2 | 1 | 714-058P | PIN, IDLER PIVOT | 19 | 1 | F-2132 | NUT, 1/4-20 NYLOC, FLANGED, YZ |
| 3 | 2 | 714-454P | TAB, DUMP VALVE, COMMON | 20 | 2 | F-2151 | NUT, 3/8-16 NYLOC, FLANGED, YZ |
| 4 | 1 | 714-256A | ASS'Y, IDLER ARM | 21 | 1 | F-2152 | NUT, 1/2-13 NYLOC, FLANGED, YZ |
| 5 | 2 | D-3730 | BUSHING, DU 5/8 DIA X 1/2 LG | 22 | 4 | F-2177 | FHCS, 5/16-18 X 2-1/2, YZ, GR5 |
| 6 | 1 | D-3924 | PULLEY, FLAT IDLER, 4.25 OD, NTN, DBL INSERT | 23 | 4 | F-2178 | FHCS, 5/16-18 X 3", YZ, GR5 |
| 7 | 1 | D-3954-01 | TRANSAXLE, ZT-2800 W/RTN, RH (BOULEVARD) | 24 | 1 | F-2216 | FHCS, 1/4-20 X 1-3/4, YZ, GR5 |
| 8 | 1 | D-3954-02 | TRANSAXLE, ZT-2800 W/RTN, LH (BOULEVARD) | 25 | 1 | F-2218 | FHCS, 3/8-16 X 2-1/4", YZ, GR5 |
| 9 | 2 | F-1009-03 | WASHER, FLAT, 3/8, YZ | 26 | 2 | F-2221 | HHMS, 10-32 X 1-1/4" |
| 10 | 2 | F-1011-02 | NUT, HEX 5/16-18 | 27 | 2 | H-2896 | DAMPER, NC300, JS |
| 11 | 4 | F-1071 | WASHER, FLAT #10, ZINC PLATED | 28 | 1 | H-2907 | SPRING,5.43 X 1-1/2", TAPERED ENDS |
| 12 | 2 | F-1448 | LOCKNUT, 10-32 NYLOC YELLOW PLTD | 29 | 1 | H-2942 | PLT, IDLER ARM, TOP |
| 13 | 2 | F-1492 | RUE RING, 5/16 | 30 | 1 | H-2943 | PLT, IDLER ARM, BOTTOM |
| 14 | 2 | F-1521 | WASHER, 1/2" CUSTOM, YZ | 31 | 2 | H-2961 | BUSHING, DAMPLER MOUNT |
| 15 | 1 | F-1664 | HHCS, 1/2-13 X 2-1/4", YZ, GR5 | 32 | 1 | H-2962 | SPACER, IDLER |
| 16 | 1 | F-2007 | HHCS 3/8-16 X 12.50 GR5 Z&Y (BOULEVARD) | 33 | 1 | D-3783-01 | TRANSAXLE, EZT, RH (AVENUE) |
| - | 1 | F-2048 | HHCS 3/8-16 X 12.00 GR5 Z&Y (AVENUE) | 34 | 1 | D-3783-02 | TRANSAXLE, EZT, LH (AVENUE) |



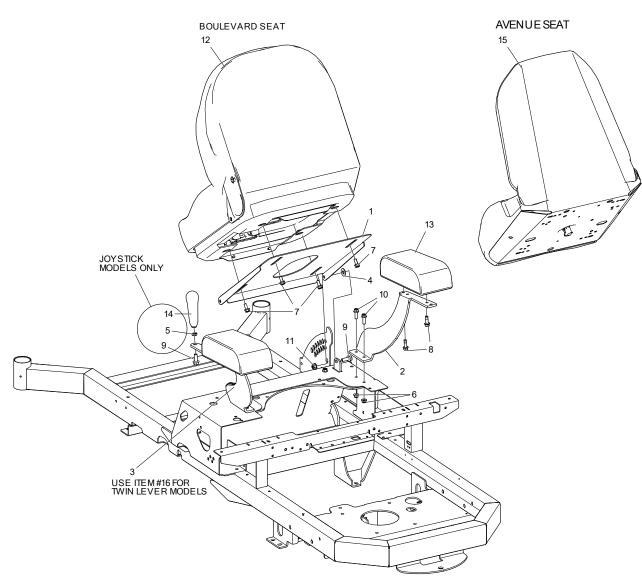


| ITEM # | QTY | PART # | DESCRIPTION |
|--------|-----|-----------|----------------------------------|
| 1 | 2 | 638-028P | DAMPER BOLT: 5/16-18 X 3/4 |
| 2 | 1 | 721-121P | BRACKET, DAMPER OFFSET, LH |
| 3 | 1 | 721-122P | BRACKET, DAMPER OFFSET, RH |
| 4 | 2 | F-1011-02 | NUT, HEX 5/16-18 |
| 5 | 2 | F-1610 | RETAINING RING |
| 6 | 4 | F-2063 | NUT, 5/16-18, NYLOC, FLANGED, YZ |
| 7 | 2 | F-2129 | FHCS, 5/16-18 X 1-1/2", YZ, GR5 |
| 8 | 2 | F-2141 | FHCS, 3/8-16 X 1", YZ, GR5 |
| 9 | 2 | F-2151 | NUT, 3/8-16 NYLOC, FLANGED, YZ |
| 10 | 2 | H-2896 | DAMPER, NC300, JS |

TRANSMISSION ASSEMBLY & RELATED PARTS CON'T BOULEVARD ONLY

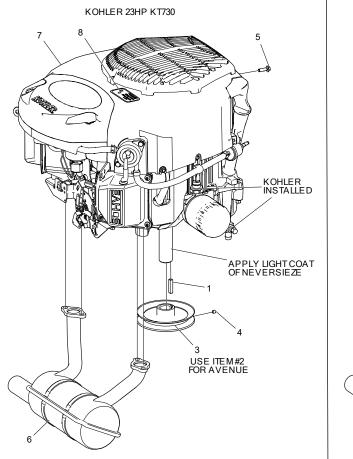


| ITEM # | QTY | PART # | DESCRIPTION |
|--------|-----|----------|--------------------------------|
| 1 | 1 | 721-029P | PLT, TANK MOUNT |
| 2 | 4 | F-2132 | NUT, 1/4-20 NYLOC, FLANGED, YZ |
| 3 | 4 | F-2162 | FHCS, 1/4-20 X 3/4", YZ, GR5 |
| 4 | 1 | H-2517 | VENT TUBE ADAPTER |
| 5 | 2 | H-2567 | TRANSAXLE OIL FILTER |
| 6 | 1 | H-2762 | VENT TUBE ADAPTER |
| 7 | 1 | H-3033 | HYDRO TANK ASSEMBLY |
| 8 | 2 | H-3084 | HOSE, 1/2" DIA X 16-1/2" |
| 9 | 4 | H-3089 | HOSE CLAMP, 0.78 HOSE O.D. |
| - | 4 | H-3155 | HOSE CLAMP, 0.88 HOSE O.D. |
| 10 | 1 | P-11052 | DECAL, "TRANSMISSION OIL " |

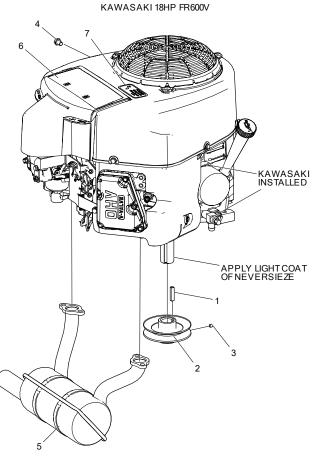


| ITEM # | QTY | PART # | DESCRIPTION |
|--------|-----|-----------|---|
| 1 | 1 | 714-026P | PAN, SEAT MOUNT |
| 2 | 1 | 720-017P | MOUNT PLATE, ARM REST, RH |
| 3 | 1 | 720-071P | PLT, ARM REST, LH, JS |
| 4 | 2 | F-1009-03 | WASHER, FLAT, 3/8, YZ |
| 5 | 1 | F-1486 | NUT, JAM, 3/8-16, YZ |
| 6 | 4 | F-2063 | NUT, 5/16-18, NYLOC, FLANGED, YZ |
| 7 | 4 | F-2021 | FHCS, 5/16-18 X 3/4", YZ, GR5 |
| 8 | 4 | F-2121 | FHCS, 5/16-18 X 1", LOCK PATCH, YZ, GR5 |
| 9 | 3 | F-2141 | FHCS, 3/8-16 X 1", YZ, GR5 |
| 10 | 4 | F-2148 | FHCS, 5/16-18 X 1", YZ, GR5 |
| 11 | 2 | F-2151 | NUT, 3/8-16 NYLOC, FLANGED, YZ |
| 12 | 1 | H-3207 | BLVD SEAT ASSY, BLK & GRY W/ SWITCH |
| - | 1 | H-3213 | SEAT BACK COVER FOR H-3207 |
| 13 | 2 | H-2799 | PAD, ARM REST |
| 14 | 1 | H-2764 | HANDLE, JOYSTICK |
| 15 | 1 | H-3206 | AVE SEAT ASSY, BLK & GRY, W/SWITCH |
| - | 1 | H-3212 | SEAT BACK COVER FOR H-3206 |
| 16 | 1 | 720-018P | MOUNT PLT, ARM REST, LH, TS |

ENGINES



(USE THROTTLE CABLE H-2611 & CHOKE CABLE H-2287)

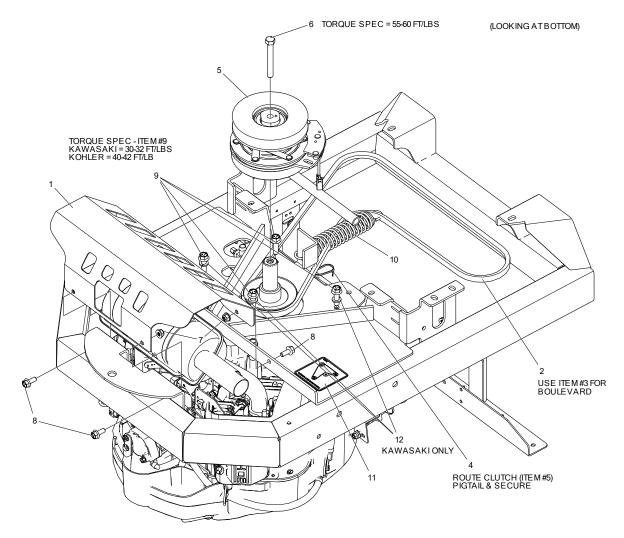


(USE THROTTLE CABLE H-2610 & CHOKE CABLE H-2287)

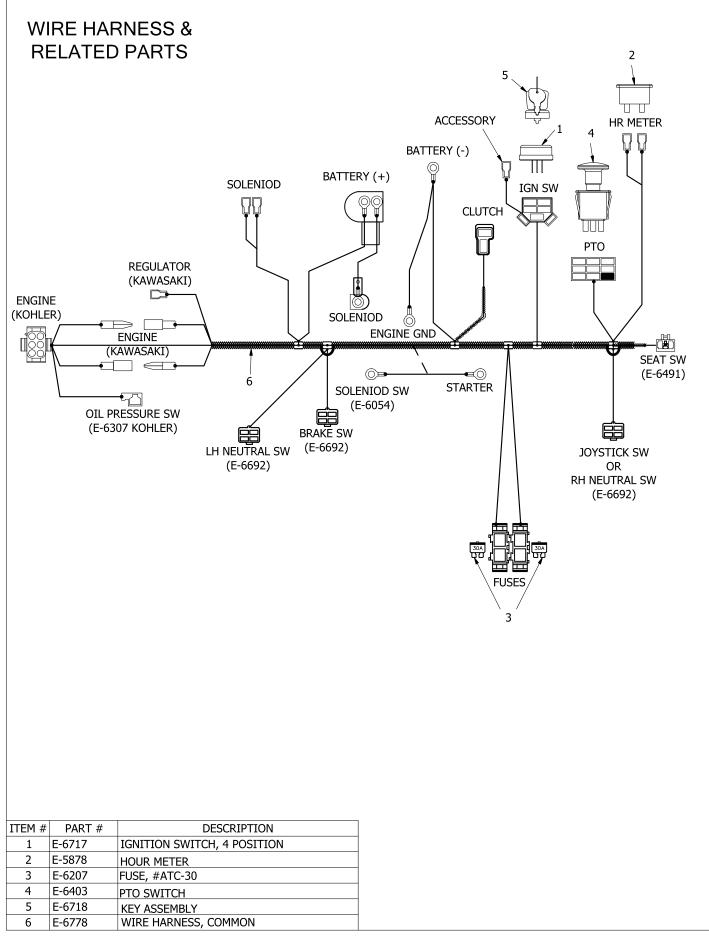
| - | | | |
|--------|-----|------------|---|
| ITEM # | QTY | PART # | DESCRIPTION |
| 1 | 1 | 621-113P | SQUARE KEY 1/4 X 1/4 X 1-1/4 |
| 2 | 1 | D-3929 | PULLEY MOTOR, O.D. 3.8" |
| 3 | 1 | D-3935 | PULLEY MOTOR, O.D. 4.731 BORE |
| 4 | 1 | F-1228 | SET SCREW, SOCKET, 1/4-20 X 1/4", W/NYLOC |
| 5 | 1 | F-2049 | M6-1 X 20 H.F. FORM SCREW |
| 6 | 1 | H-2888 | MUFFLER, KOHLER, COMPACT |
| 7 | 1 | M-5406 | ENGINE, KOHLER, 23HP KT730 |
| 8 | 1 | P-10077-11 | DECAL, "PERIODIACALLY CLEAN" |

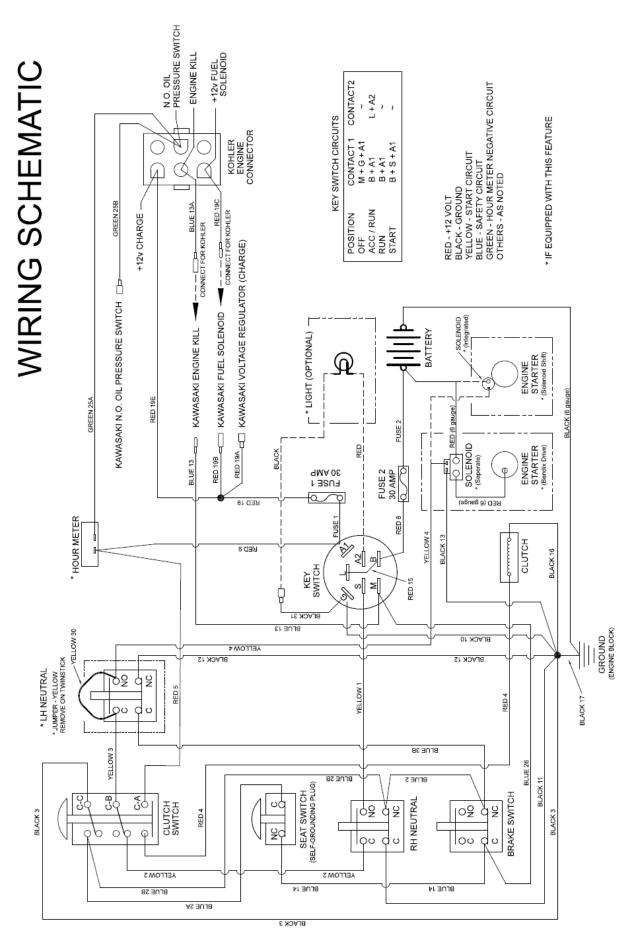
| Т | - | | | |
|---|--------|-----|------------|---|
| | ITEM # | QTY | PART # | DESCRIPTION |
| | 1 | 1 | 621-113P | SQUARE KEY 1/4 X 1/4 X 1-1/4 |
| | 2 | 1 | D-3929 | PULLEY MOTOR, O.D. 3.8" |
| l | 3 | 1 | F-1228 | SET SCREW, SOCKET, 1/4-20 X 1/4", W/NYLOC |
| l | 4 | 1 | F-2243 | HHCS, M8-1.25 X 12, YZ, GR8 |
| l | 5 | 1 | H-2906 | MUFFLER. COMPACT, KAWASAKI, FR600 |
| l | 6 | 1 | M-5402 | ENGINE, KAWASAKI, 18HP, FR600V |
| | 7 | 1 | P-10077-11 | DECAL, "PERIODIACALLY CLEAN" |
| | | | | |
| | | | | |

ENGINE & CLUTCH MOUNTING & RELATED PARTS



| ITEM # | QTY | PART # | DESCRIPTION |
|--------|-----|-----------|---|
| 1 | 1 | 714-398P | GUARD, MUFFLER |
| 2 | 1 | D-3885 | V-BELT AP64 RAW EDGE LAMINATED |
| 3 | 1 | D-3891 | V-BELT AP65 RAW EDGE LAMINATED |
| 4 | 1 | E-5842 | WIRE TIE |
| 5 | 1 | E-6613 | MS CLUTCH, 1" BORE, 125FT-LB, 4.4 A DIA, EXT PULLEY |
| 6 | 1 | F-1766 | HHCS, 7/16-20 X 3-1/4", YZ, GR5 |
| 7 | 4 | F-2063 | NUT, 5/16-18, NYLOC, FLANGED, YZ |
| 8 | 4 | F-2120 | FHCS, 5/16-18 X 3/4", YZ, GR5 |
| 9 | 4 | F-2125 | FHCS, 3/8-16 X 1-1/4", YZ, GR5, KAWASAKI |
| - | 4 | F-2238 | HFCS, 3/8-16 X 1-1/4", CZ, THD FORMING, KOHLER |
| 10 | 1 | H-2907 | SPRING,5.43 X 1-1/2", TAPERED ENDS |
| 11 | 1 | P-12918 | DECAL, HYDRO BELT ROUTING |
| 12 | 3 | F-1019-03 | LOCKWASHER, HVY, 3/8, YZ, KAWASKI ONLY |





COUNTRY CLIPPER LIMITED WARRANTY

Model: Avenue

Effective: Units Retailed after October 1, 2020

Consumer Limited Warranty

Country Clipper, a Division of Shivvers Mfg. Inc., will Warrant on the terms and conditions herein, that we will repair, adjust, or replace parts found by examination by the factory or by an authorized Country Clipper dealer to be defective in material, workmanship, or both, and operated and maintained as shown by Country Clipper's instructions and manuals for a period of 3 years of Resi dential use* from the date of original purchase. The three year period will include parts and labor.

*Residential use is defined as use of the equipment on property the same as your primary residence or farmstead. If the equipment is used on more than one property, this is considered Commercial use, and the Commercial Warranty will apply. If usage exceeds industry norms for Residential mowing, validation of usage maybe required to retain the Consumer Limited Warranty.

The Warranty applies to Country Clipper Avenue and subsequent revisions to these models sold in the United States and Canada until said warranty is revised. This Warranty applies to the original purchaser only and is non-transferable.

Commercial Limited Warranty

When used for Commercial, business, production agriculture, horticultural or non-profit institutional use, the Limited Warranty term is 30 days from date of purchase. This Warranty applies to the original purchaser only and is non-transferable. Mowers used for Rental purposes are not Warranted.

Warranty Exceptions

- Wear items are Warranted for 90 days from the original purchase date for defects in materials or workmanship (Belts, Tires, Deck Rollers, Blades, and Rubberized Chute).
- Batteries have a 6 month Warranty by the battery manufacturer.
- Related accessories are Warranted for one 1 year from their original date of purchase.
- The engine Warranty is covered by the engine manufacture and is not Warranted by Country Clipper. The engine manufacturer's Warranty statement is included in the literature packet.
- The transmission Warranty is covered by the transmission manufacture and is not Warranted by Country Clipper. The transmission manufacturer's Warranty statement is included in the literature packet.

Items and Conditions Not Covered by this Warranty

Items and conditions not covered include:

- Pickup and delivery charges to and from authorized Country Clipper dealer.
- Parts that are not genuine Country Clipper services parts are not covered by this Warranty and may void the Warranty.
- Repair or replacement caused by accident, misuse, neglectful or improper maintenance, improper repairs performed or parts installed, use of After Market parts, unauthorized alteration or modification, and/or normal wear and deterioration for turf equipment.
- Routine maintenance services, adjustments, cleaning and / or expendables (i.e. mower blades, lubricants, fuel, fuel filters, spark plugs, oil, oil filters, and air filters)
- Damaged incurred due to a natural disaster or exposure to the elements.
- Repairs required due to use of incompatible parts, accessories, or supplies used on the equipment other than recommended in the operator's manual or other instructional guides provided by Country Clipper.

Replacement Parts

Replacement parts for Residential use mowers that have exceeded the Warranty period are Warranted for 90 days from the date of replacement against defects in material and workmanship. A proof of purchase, of the replacement part, is required at the time the claim is submitted. Labor on replacement parts is not Warranted. Replacement parts on mowers used Commercially or for Rental operation are not Warranted.

There are no other express Warranties for this product in effect during this time period.

An authorized Country Clipper dealer must perform all Warranty work using Country Clipper approved parts.

Obtaining Warranty Service

A completed product registration must be submitted at the time of purchase. If the dealer does not register the product, the customer is responsible to complete the product registration card in the **literature package and return it to Country Clipper.** The servicing dealer will require a proof of purchase if the product has not been registered.

Customer Responsibility

- The owner is responsible for delivery of the mower to the Country Clipper approved servicing dealer, within the Warranty period, and its return after Warranty work is completed.
- The owner is responsible for maintaining and adjusting the equipment as outlined in the owner's manual.
- Prompt notification to an Authorized Country Clipper Dealer or Country Clipper representative of the need for warranty repair.
- Having the warranty work performed by an authorized Country Clipper Dealer.
- Contacting the desired Country Clipper servicing dealer to arrange the service through their shop.

Contact the desired Country Clipper servicing dealer to arrange the service through their shop. Use our dealer locator at <u>www.countryclipper.com</u> or U.S. and Canada customers can call 800-344-8237 to locate their nearest dealer.

General Conditions

Country Clipper may change the design of its products from time to time. Nothing contained in this Warranty shall be construed as obligating Country Clipper to incorporate said design changes int o previously manufactured products, nor shall said changes be construed as an admission that previous designs were defective.

All implied Warranties, including those of merchantability and fitness for a particular purpose are, unless specifically required by the law of the jurisdiction, hereby excluded. Where implied Warranties are required by law, including those of merchantability and fitness for a particular purpose, they are, where allowed by the law of the State, limited to the above stated term of this Warranty. Liability for consequential damages, under any and all Warranties, both express and implied are hereby excluded unless specifically required by the statutory law of the jurisdiction. No claim of breach of Warranty shall be cause for cancellation or rescission of the contract of sale of Country Clipper equipment.

This Warranty gives you specific legal rights, and you may also have other rights, which vary from region to region.

To obtain the nearest servicing dealer:

| Dealer locator: | www.countryclipper.com | | |
|-----------------|------------------------------|--|--|
| Email: | service@countryclipper.com | | |
| Phone: | 800-344-8237 or 641-872-2544 | | |

Mail: Country Clipper a Division of Shivvers Manufacturing Inc. 613 West English St. Corydon, IA 5006

COUNTRY CLIPPER LIMITED WARRANTY

Model: Boulevard

Effective: Units Retailed after October 1, 2020

Consumer Limited Warranty

Country Clipper, a Division of Shivvers Mfg. Inc., will Warrant on the terms and conditions herein, that we will repair, adjust, or replace parts found by examination by the factory or by an authorized Country Clipper dealer to be defective in material, workmanship, or both, and operated and maintained as shown by Country Clipper's instructions and manuals for a period of 3 years or 300 hours (whichever occurs first) of Residential use* from the date of original purchase. The first three years or 300 hours will include parts and labor.

*Residential use is defined as use of the equipment on property the same as your primary residence or farmstead. If the equipment is used on more than one property, this is considered Commercial use, and the Commercial Warranty will apply. If usage exceeds industry norms for Residential mowing, validation of usage maybe required to retain the Consumer Limited Warranty.

The Warranty applies to Country Clipper Avenue and subsequent revisions to these models sold in the United States and Canada until said warranty is revised. This Warranty applies to the original purchaser only and is non-transferable.

Warranty Exceptions

- Wear items are Warranted for 90 days from the original purchase date for defects in materials or workmanship (Belts, Tires, Deck Rollers, Blades, and Rubberized Chute).
- Batteries have a 6 month Warranty by the battery manufacturer.
- Related accessories are Warranted for one 1 year from their original date of purchase.
- The engine Warranty is covered by the engine manufacture and is not Warranted by Country Clipper. The engine manufacturer's Warranty statement is included in the literature packet.
- The transmission Warranty is covered by the transmission manufacture and is not Warranted by Country Clipper. The transmission manufacturer's Warranty statement is included in the literature packet.

Page 1 of 3 P-13484 REV A

Commercial Limited Warranty

When used for Commercial, business, production agriculture, horticultural or non-profit institutional use, the Limited Warranty term is 30 days from date of purchase. This Warranty applies to the original purchaser only and is non-transferable. Mowers used for Rental purposes are not Warranted.

Items and Conditions Not Covered by this Warranty

Items and conditions not covered include:

- Pickup and delivery charges to and from authorized Country Clipper dealer.
- Parts that are not genuine Country Clipper services parts are not covered by this Warranty and may void the Warranty.
- Repair or replacement caused by accident, misuse, neglectful or improper maintenance, improper repairs performed or parts installed, use of After Market parts, unauthorized alteration or modification, and/or normal wear and deterioration for turf equipment.
- Routine maintenance services, adjustments, cleaning and / or expendables (i.e. mower blades, lubricants, fuel, fuel filters, spark plugs, oil, oil filters, and air filters)
- Damaged incurred due to a natural disaster or exposure to the elements.
- Repairs required due to use of incompatible parts, accessories, or supplies used on the equipment other than recommended in the operator's manual or other instructional guides provided by Country Clipper.

Replacement Parts

Replacement parts for Residential use mowers that have exceeded the Warranty period are Warranted for 90 days from the date of replacement against defects in material and workmanship. A proof of purchase, of the replacement part, is required at the time the claim is submitted. Labor on replacement parts is not Warranted. Replacement parts on mowers used Commercially or for Rental operation are not Warranted.

There are no other express Warranties for this product in effect during this time period.

An authorized Country Clipper dealer must perform all Warranty work using Country Clipper approved parts.

Obtaining Warranty Service

A completed product registration must be submitted at the time of purchase. If the dealer does not register the product, the customer is responsible to complete the product registration card in the literature package and return it to Country Clipper. The servicing dealer will require a proof of purchase if the product has not been registered.

Page 2 of 3 P-13484 REV A

Customer Responsibility

- The owner is responsible for delivery of the mower to the Country Clipper approved servicing dealer, within the Warranty period, and its return after Warranty work is completed.
- The owner is responsible for maintaining and adjusting the equipment as outlined in the owner's manual.
- Prompt notification to an Authorized Country Clipper Dealer or Country Clipper representative of the need for warranty repair.
- Having the warranty work performed by an authorized Country Clipper Dealer.
- Contacting the desired Country Clipper servicing dealer to arrange the service through their shop.

Contact the desired Country Clipper servicing dealer to arrange the service through their shop. Use our dealer locator at <u>www.countryclipper.com</u> or U.S. and Canada customers can call 800-344-8237 to locate their nearest dealer.

General Conditions

Country Clipper may change the design of its products from time to time. Nothing contained in this Warranty shall be construed as obligating Country Clipper to incorporate said design changes into previously manufactured products, nor shall said changes be construed as an admission that previous designs were defective.

All implied Warranties, including those of merchantability and fitness for a particular purpose are, unless specifically required by the law of the jurisdiction, hereby excluded. Where implied Warranties are required by law, including those of merchantability and fitness for a particular purpose, they are, where allowed by the law of the State, limited to the above stated term of this Warranty. Liability for consequential damages, under any and all Warranties, both express and implied are hereby excluded unless specifically required by the statutory law of the jurisdiction. No claim of breach of Warranty shall be cause for cancellation or rescission of the contract of sale of Country Clipper equipment.

This Warranty gives you specific legal rights, and you may also have other rights, which vary from region to region.

To obtain the nearest servicing dealer:

| Dealer locator: | www.countryclipper.com |
|-----------------|------------------------------|
| Email: | service@countryclipper.com |
| Phone: | 800-344-8237 or 641-872-2544 |

Mail: Country Clipper a Division of Shivvers Manufacturing Inc. 613 West English St. Corydon, IA 5006

KAWASAKI LIMITED WARRANTY FOUR-CYCLE ENGINE

Kawasaki Motors Corp., U.S.A., P.O. Box 888285, Grand Rapids, MI 49588-8285 (hereinafter "Kawasaki") warrants to the initial purchaser of each new Kawasaki four-cycle engine purchased in any of the following regions: North, Central or South America, Caribbean, Australia, New Zealand, and all territories of the United States of America (collectively, the "Purchase Area") that it will repair or replace, free of charge, any engine parts found to be defective, under normal use and proper maintenance, for a period of thirty-six (36) months, subject to the following conditions, exclusions, obligations and limitations. If you have questions about warranty coverage in your region, please contact the local Kawasaki dealer.

1. COVERAGE.

- a. Any factory-installed engine part found to be defective by Kawasaki within the thirty-six (36) month warranty term shall be repaired or replaced without charge for parts or labor at any authorized Kawasaki engine dealer located within the purchase area.
- 2. **OWNER'S OBLIGATIONS.** The following obligations must be fulfilled by owner to maintain the validity of the Kawasaki limited warranty:
 - a. Owner must deliver the four-cycle engine to an authorized Kawasaki engine dealer or equally qualified service facility for inspection, maintenance services and adjustments according to the Periodic Maintenance Chart contained in the owner's manual. The inspection, maintenance services and adjustments are to be performed at owner's expense.
 - b. Owner must present proof of initial retail purchase date to an authorized Kawasaki engine dealer at the time warranty repairs are performed on the four-cycle engine.
- 3. LIMITATIONS. This limited warranty shall not apply to or include any of the following:
 - a. Repair or replacement required as a result of (i) accident, (ii) misuse or neglect, (iii) lack of reasonable and proper maintenance, (iv) repairs improperly performed or replacements improperly installed, (v) use of replacement parts or accessories not conforming to Kawasaki specifications which adversely affect performance and/or durability, (vi) alterations or modifications not recommended or approved in writing by Kawasaki, and/or (vii) wear and deterioration occasioned by the use of the four-cycle engine.
 - b. Routine maintenance services, adjustments, cleaning and/or expendables such as spark plugs, lubricants, oil filters, air filters, and fuel filters.

4. LIMITED LIABILITY.

- a. The liability of Kawasaki under the thirty-six (36) month warranty is limited solely to the remedying of defects in factory-installed engine parts by an authorized Kawasaki engine dealer at its place of business during customary business hours. This warranty does not cover inconvenience or loss of use of the four-cycle engine or transportation of the four-cycle engine to and from the Kawasaki dealer. KAWASAKI SHALL NOT BE LIABLE FOR ANY OTHER EXPENSE, LOSS OR DAMAGE, WHETHER DIRECT, INCIDENTAL, CONSEQUENTIAL OR EXEMPLARY ARISING IN CONNECTION WITH THE SALE OR USE OF OR INABILITY TO USE THE KAWASAKI FOUR-CYCLE ENGINE FOR ANY PURPOSE. SOME STATES DO NOT ALLOW THE EXCLUSION OR LIMITATIONS OF ANY INCIDENTAL OR CONSEQUENTIAL DAMAGES, SO THE ABOVE LIMITATION OR EXCLUSION MAY NOT APPLY TO YOU.
- b. NO EXPRESS WARRANTY IS GIVEN BY KAWASAKI WITH RESPECT TO THE KAWASAKI FOUR-CYCLE ENGINE EXCEPT AS SPECIFICALLY SET FORTH HEREIN. ANY WARRANTY IMPLIED BY LAW, INCLUDING ANY WARRANTY OF MERCHANTABILITY OR FITNESS FOR A PARTICULAR PURPOSE, IS EXPRESSLY LIMITED TO THE THIRTY-SIX (36) MONTH WARRANTY TERM SET FORTH HEREIN. THE FOREGOING STATEMENTS OF WARRANTY ARE EXCLUSIVE AND IN LIEU OF ALL OTHER REMEDIES. SOME STATES DO NOT ALLOW LIMITATIONS ON HOW LONG AN IMPLIED WARRANTY LASTS, SO THE ABOVE LIMITATIONS MAY NOT APPLY TO YOU.
- c. No distributor, dealer or other four-cycle engine reseller is authorized to modify this Kawasaki Limited Four-Cycle Warranty.
- 5. LEGAL RIGHTS. THIS WARRANTY GIVES YOU SPECIFIC LEGAL RIGHTS, AND YOU MAY ALSO HAVE OTHER RIGHTS WHICH VARY FROM STATE TO STATE .

Effective 9/1/2017

P/N 99969-6443

EMISSION CONTROL SYSTEM WARRANTY STATEMENT

This warranty statement outlines the emission warranty coverage provided by Kawasaki Motors Corp. U.S.A. ("Kawasaki") for small off-road engines sold in the U.S. and its lettritories, as well as the 13 provinces and territories of Canada. This warranty statement is divided into two parts. Part I warrants that a new Kawasaki small off-road engine complies with U.S. EPA and Environment Canada emissions regulations. Part II warrants that a new Kawasaki small off-road engine certified for sale in California also complies with the State of California's emissions regulations

Part I: United States and Canada

.....

in the second

###

tt ti

.....

Your Warranty Rights and Obligations

51 i i

199111

5157Ì

.....

4114

.....

Your new small off-road engine must be designed, built and equipped to meet the U.S. EPA emission standards for small off-road engines with maximum engine power at or below 19 kilowatts or an engine displacement less than 1 liter. Kawasaki must warrant the emission control system on your small off-road engine for the period of time listed below, provided there has been no abuse, neglect, or improper maintenance of your small off-road engine. Where a warrantable condition exists, Kawasaki will repair your small off-road engine at no cost to you including diagnosis, parts, and labor.

Your emission control system may include such parts as the carburetor or fuel injection system, the ignition system, and catalytic converter. Also included may be hoses, connectors, and other emission-related assemblies. For a list of the emission control system parts covered under this warranty, please contact your nearest Kawasaki Dealer or contact Kawasaki directly at 877-364-6404.

- *Warranty Coverage* Kawasaki warrants to the original retail purchaser, and each subsequent purchaser, that the small off-road engine, including all parts of its emission control system, is: 1. designed, built, and equipped to conform to the U.S. EPA and Environment Canada emission standards at the time of sale to the original retail purchaser; and
- 2. free from defects in materials and workmanship that may keep it from meeting the requirements under these emission standards.

This warranty begins on the date the small off-road engine is delivered to the original retail purchaser and extends for a period of three years. This warranty covers all components whose failure would increase the emissions of any regulated pollutant. This warranty does not cover components whose failure would not increase the engine's emissions of any regulated pollutants.

Owner's Warranty Responsibility

As the small off-road engine owner, you are responsible for the performance of the required maintenance listed in your owner's manual. Kawasaki recommends that you retain all receipts covering maintenance on your small off-road engine, but Kawasaki cannot deny warranty coverage solely for the lack of receipts or for your failure to ensure the performance of all scheduled maintenance.

As the small off-road engine owner, you should, however, be aware that Kawasaki may deny you warranty coverage if your small off-road engine or a part has failed due to abuse, neglect, improper maintenance, or unapproved modifications.

You are responsible for presenting your small off-road engine to a Kawasaki dealer as soon as a problem exists. The emission related warranty repairs should be completed in a reasonable amount of time, not to exceed 30 days

If you have any questions regarding your emission warranty rights and responsibilities, you should contact:

Kawasaki Motors Corp. U.S.A. Consumer Services Department 5080 36th Street S.E. Grand Rapids, MI 49512 Telephone: (877) 364-6404 Email: kawpower-website@kmc-usa.com

To Obtain Warranty Service

You must, at your own expense, take your Kawasaki small off-road engine or the product on which it is installed, along with proof of original purchase date, to any Kawasaki Dealer who is authorized by Kawasaki to sell and service that Kawasaki product during the Dealer's normal business hours. Claims for repair or adjustments found to be caused solely by defects in material or workmanship will not be denied because the engine was not properly maintained and used.

If however, you reside more than 100 miles from an authorized service center in the contiguous states, excluding certain high-altitude areas, Kawasaki will either pay for ship-ping costs to and from an authorized service center, provide for a service technician to come to the owner to make the warranty repair, or pay for the repair to be made at a local non-authorized service center. If you are unable to obtain emission warranty service or are dissatisfied with the warranty service you received, contact the owner of the dealership involved. However, if you require further assistance, contact Kawasaki directly via the contact information above.

Exclusions

Failures other than those resulting from defects in material or workmanship are not covered by this warranty. This warranty does not extend to emission control systems and parts that are affected or damaged by owner abuse, misuse, neglect, improper maintenance or repairs, misfueling, improper storage, collision, the use of unsuitable attachments, or the unauthorized alteration of any part.

This warranty does not cover replacement of parts or other services and adjustments necessary for required maintenance at and after the first scheduled replacement point.

Disclaimer of Consequential Damages and Limitation of Implied Warranties

Kawasaki Motors Corp. disclaims responsibility for incidental or consequential damages such as loss of time or the use of the power equipment, or any commercial loss due to the failure of the equipment; and any implied warranties are limited to the duration of this written warranty. This warranty is applicable only where the California, U.S. EPA, or Environment Canada emission control system warranty regulation is in effect.

Part II: CALIFORNIA EMISSIONS CONTROL WARRANTY STATEMENT

Your Warranty Rights and Obligations

The California Air Resources Board and Kawasaki are pleased to explain the emission control system warranty on your model year 2021/2022 small off-road engine. In California, new small off-road engines must be designed, built, and equipped to meet the State's stringent anti-smog standards. Kawasaki must warrant the emission control system on your small off-road engine for the periods of time listed below provided there has been no abuse, neglect or improper maintenance of your small off-road engine.

Your emission control system may include such parts as the carburetor or fuel injection system, the ignition system, and catalytic converter. Also included may be hoses, belts, connectors, and other emission-related assemblies

Where a warrantable condition exists, Kawasaki will repair your small off-road engine at no cost to you including diagnosis, parts and labor.

Manufacturer's Warranty Coverage

The 1995 and later small off-road engines are warranted for three years. If any emission-related part on your small off-road engine is defective, the part will be repaired or replaced by Kawasaki.

Owner's Warranty Responsibility

As the small off-road engine owner, you are responsible for the performance of the required maintenance listed in your owner's manual. Kawasaki recommends that you retain all receipts covering maintenance on your small off-road engine, but Kawasaki cannot deny warranty coverage solely for the lack of receipts or for your failure to ensure the performance of all scheduled maintenance.

As the small off-road engine owner, you should however be aware that Kawasaki may deny you warranty coverage if your small off-road engine or a part has failed due to abuse, neglect, improper maintenance, or unapproved modifications.

You are responsible for presenting your small off-road engine to a Kawasaki distribution center as soon as a problem exists. The warranty repairs should be completed in a reason-able amount of time, not to exceed 30 days.

If you have any questions regarding your warranty rights and responsibilities, you should contact:

Kawasaki Motors Corp. U.S.A. Consumer Services Department 5080 36th Street S.E. Grand Rapids, MI 49512 Telephone: (877) 364-6404 Email: kawpower-website@kmc-usa.com

- Kawasaki warrants to the ultimate purchaser and each subsequent purchaser that the small off-road engine is:
 designed, built, and equipped so as to conform with all applicable regulations adopted by the Air Resorces Board pursuant to its authority in Chapters 1 and 2, Part 5, Division 26 of the Health and Safety Code: and
- free from defects in materials and workmanship that cause the failure of a warranted part to be identical in all material respects to the part as described in Kawasaki's application for certification.

The warranty period begins on the date the engine or equipment is delivered to an ultimate purchaser or first placed into service. The equipment or engine owner will not be charged for diagnostic labor that is directly associated with diagnosis of a defective, emission-related warranted part, provided that such diagnostic work is performed at a Kawasaki warranty station.

Engine parts outlined in the Periodic Maintenance Chart found in the Owners Manual provided with this engine, are warranted as follows:

- Any warranted part that is not scheduled for replacement as required maintain provided wind in schedule warranted as follows. Any warranted part that is not scheduled for replacement as required maintenance in the Periodic Maintenance Chart, is warranted for the warranty period stated above. If any such part fails during the warranty period, the part will be repaired or replaced by Kawasaki at no charge to the owner provided the repair or replacement is performed at a warranty station. Any such part repaired or replaced under the warranty will be warranted for the remaining warranty period. Any warranted part that is scheduled only for regular inspection in the Periodic Maintenance Chart is warranted for the warranty period.
- or replaced under warranty will be warranted for the remaining warranty period. Any warranted part that is scheduled for replacement as required maintenance in the Periodic Maintenance Chart is warranted for the period of time before the first scheduled replacement date for that part. If the part fails before the first scheduled replacement, the part will be repaired or replaced by Kawasaki at no charge to the owner provided the repair or replacement is performed at a warranty station. Any such part repaired or replaced under warranty will be warranted for the remainder of the period prior to the first scheduled replacement point for the part.

Kawasaki is liable for damages to other engine components proximately caused by a failure under warranty of any warranted part.

Throughout the engine's warranty period defined above, Kawasaki will maintain a supply of warranted parts sufficient to meet the expected demand for such parts. Any replacement part may be used in the performance of any warranty maintenance or repairs and will be provided without charge to the owner. Such use will not reduce the warranty obligations of Kawasaki

Add-on or modified parts, as defined in Section 1900(b)(1) and (b)(14), Title 13, that are not exempted by the Air Resources Board may not be used. The use of any non-exempted add-on or modified parts by the ultimate purchaser will be grounds for disallowing a warranty claim made in accordance with this article. Kawasaki will not be liable under this article to warrant failures of warranted parts caused by the use of a non-exempted add-on or modified part.

To Obtain Warranty Service Notwithstanding the provisions herein, warranty services or repairs will be provided at all Kawasaki distribution centers that are franchised to service the subject engines.

You must, at your own expense, take your Kawasaki small off-road engine or the product on which it is installed, along with proof of original purchase date, to any Kawasaki Dealer who is authorized by Kawasaki to sell and service that Kawasaki product during the Dealer's normal business hours. Claims for repair or adjustments found to be caused solely by defects in material or workmanship will not be denied because the engine was not properly maintained and used.

If you are unable to obtain emission warranty service or are dissatisfied with the warranty service you received, contact the owner of the dealership involved. However, if you require further assistance, contact the Kawasaki office in your region:

> Kawasaki Motors Corp., U.S.A. Consumer Services Department 5080 36th Street S.E. Grand Rapids, MI 49512 Telephone: (877) 364-6404 Email: kawpower-website@kmc-usa.com

Exclusions

- The repair or replacement of any warranted part otherwise eligible for warranty coverage as stated above may be excluded from such warranty coverage if Kawasaki demonstrates that the engine has been abused, neglected, or improperly maintained, and that such abuse, neglect, or improper maintenance was the direct cause of the need for repair or replacement of the part
- Kawasaki warrants your engine only for the warranty period specified above.
- Except as provided above, any adjustment of a component that has a factory installed, and properly operating, adjustment limiting device (such as an idle limiter cap or plug) is 3 eligible for warranty coverage as stated above.

Disclaimer of Consequential Damage and Limitation of Implied Warranties:

Kawasaki Motors Corp. disclaims responsibility for incidental or consequential damages such as loss of time or the use of the power equipment, or any commercial loss due to the failure of the equipment; and any implied warranties are limited to the duration of this written warranty. This warranty is applicable only where the California, U.S. EPA, or Environment Canada emission control system warranty regulation is in effect.

Warranted Parts List:

The following is the emission warranty parts list for your small off-road engine:

(i) Fuel Metering System

- (A) Carburetor and internal parts (and/or pressure regulator or fuel injection system)
- (B) Cold start enrichment system(C) Intake valve(s)
- (ii) Air Induction System
- (A) Intake manifold

(B) Air filter

ЧĦ

(iii) Ignition System

(A) Spark plugs

(B) Magneto or electronic ignition system
 (C) Spark advance/retard system

(D) Ignition coil and/or control module

(iv) Lubrication System

- (A) Oil pump and internal parts
 (v) Positive Crankcase Ventilation (PCV) System
 (A) PCV valve
- (B) Oil filler cap

vi) Catalyst or Thermal Reactor System

- (A) Catalytic converter (B) Exhaust manifold
- (C) Exhaust valve(s)

Kawasaki Motors Corp., U.S.A. Consumer Services Department 5080 36th Street S.E. Grand Rapids, MI 49512 Telephone: (877) 364-6404 Email: kawpower-website@kmc-usa.con

Effective 01/01/2021

P/N 99969-6551

52675

22523

LIMITED WARRANTY, 7000 SERIES

Kohler Co. warrants to the original retail consumer that each new engine will be free from manufacturing defects in materials or workmanship for the applicable coverage period as set forth below, beginning on date of purchase; provided the engine is operated and maintained in accordance with Kohler Co.'s instructions and manuals.

Purchased Prior to November 1, 2017

| Residential | 3 Years |
|-------------------|---------|
| Commercial/Rental | 90 Days |

Purchased After November 1, 2017 Type of use

| Residential | 3 Years |
|-------------------|---------|
| Commercial/Rental | 3 Years |

Our obligation under this warranty is expressly limited, at our option, to the replacement or repair of such part or parts as inspection shall disclose to be defective at Kohler Co., Kohler, Wisconsin 53044, or at a service facility designated by Kohler Co.

Mufflers on engines used commercially (non-residential) are warranted for one (1) year from date of purchase, except catalytic mufflers, which are warranted for two (2) years. The following items are not covered by this warranty.

Damage caused as a result of an accident or casualty.

- Failures caused by faulty repairs made by others.
- Failures caused by use of non-Kohler replacement service parts.
- Transportation charges in connection with the repair or replacement of defective parts.
- Repairs caused from improper storage, old or contaminated fuel left within the fuel system (tanks, fuel lines or carburetor).
- Damage caused from unreasonable use or neglect, normal wear, or premature wear from improper maintenance.
- Engine accessories such as fuel tanks, clutches, transmissions, power drive assemblies, and batteries, unless supplied or installed by Kohler Co. These are subject to the warranties, if any, of their manufacturers.

IMPLIED OR STATUTORY WARRANTIES, INCLUDING WARRANTIES OF MERCHANTABILITY OR FITNESS FOR A PARTICULAR PURPOSE, ARE EXPRESSLY LIMITED TO THE DURATION OF THIS WRITTEN WARRANTY. WE MAKE NO OTHER EXPRESS WARRANTY, OR IS ANYONE AUTHORIZED TO MAKE ANY ON OUR BEHALF. KOHLER CO. AND/OR THE SELLER SHALL NOT BE LIABLE FOR SPECIAL, INDIRECT, INCIDENTAL, OR CONSEQUENTIAL DAMAGES OF ANY KIND.

Some states or countries do not allow limitations on how long an implied warranty lasts, or the exclusion or limitation of incidental or consequential damages, so the above limitation or exclusion may not apply to you. This warranty gives you specific legal rights, and you may also have other rights which vary from country to country, or state to state within U.S.A.

TO OBTAIN WARRANTY SERVICE:

Original retail consumer must bring the engine to an authorized Kohler dealer found by visiting www.KohlerEngines.com or telephone 1-800-544-2444 (U.S.A. and Canada).

Warranty Conditions-Australia

The benefits given to you under this warranty are in addition to other rights and remedies that you have under Australian law in relation to the goods. All costs associated with claiming under this warranty must be borne by the consumer, including transport costs incurred in the repair or replacement of any defective part. Our goods come with guarantees that cannot be excluded under the Australian Consumer Law. You are entitled to a replacement or refund for a major failure and for compensation for any other reasonably foreseeable loss or damage. You are also entitled to have the goods repaired or replaced if the goods fail to be of acceptable quality and the failure does not amount to a major failure.

Kohler Co. Service Agent in Australia: EPG Engines 31 Powers Road Seven Hills, NSW, 2147 61 2 9830 2295 61 1800 069 399 www.epgengines.com.au ENGINE DIVISION, Kohler Co., Kohler Wisconsin

B) CALIFORNIA AND FEDERAL EXHAUST AND EVAPORATIVE EMISSIONS CONTROL WARRANTY STATEMENT YOUR WARRANTY RIGHTS AND OBLIGATIONS

The California Air Resources Board, US Environmental Protection Agency ("US EPA") and Kohler Co. are pleased to explain the exhaust and evaporative emissions control systems warranty on your 2018-2020 Small Off-Road Engine ("SORE") and engine powered equipment as applicable. In California and the USA, new equipment that use SORE must be designed, built and equipped to meet California and US EPA stringent anti-smog standards. Kohler Co. must warrant the emission control systems on your SORE and engine powered equipment for the period listed below provided there has been no abuse, neglect or improper maintenance of your SORE or engine powered equipment leading to the failure of the emission control systems.

Your exhaust emission control systems may include parts such as carburetors, fuel-injection systems, the ignition system, and catalytic converters. Also included may be an evaporative emission control system which may include parts such as fuel tanks, fuel lines (for liquid fuel and vapors), fuel caps, valves, carbon canisters, clamps, connectors, and other associated components.

MANUFACTURER'S WARRANTY COVERAGE:

The 1995 and later SORE exhaust and evaporative emission control systems are warranted for three years. If any exhaust or evaporative emission-related part on your SORE or engine powered equipment is defective, the part will be repaired or replaced by Kohler Co.

OWNER'S WARRANTY RESPONSIBILITIES:

As the SORE or engine powered equipment owner, you are responsible for the performance of the required maintenance listed in your owner's manual. Kohler Co. recommends that you retain all receipts covering maintenance on your SORE or engine powered equipment, but Kohler Co. cannot deny warranty coverage solely for the lack of receipts. As the SORE or engine powered equipment owner, you should however be aware that Kohler Co. may deny you warranty coverage if your SORE or engine powered equipment or a part has failed due to abuse, neglect, improper maintenance or unapproved modifications.

You are responsible for presenting your SORE or engine powered equipment to a Kohler Co. distribution or service center as soon as a problem exists. The warranty repairs should be completed in a reasonable amount of time, not to exceed 30 days. If you have a question regarding your warranty coverage, you should contact a Kohler Dealer at 1-800-544-2444 or visit www.kohlerengines.com.

GENERAL EMISSIONS WARRANTY COVERAGE

The warranty period begins on the date the engine or equipment is delivered to an ultimate purchaser. Kohler Co. warrants to the ultimate purchaser and each subsequent purchaser that the engine is: Designed, built, and equipped so as to conform with all applicable regulations adopted by the Air Resources Board and US EPA; and free from defects in materials and workmanship that cause the failure of a warranted part to be identical in all material respects to the part as described in the engine manufacturer's application for certification for the warranty period stated above.

The warranty on emissions-related parts is as follows:

(1) Any warranted part that is not scheduled for replacement as required maintenance in the owner's manual supplied, is warranted for the warranty period stated above. If any such part fails during the period of warranty coverage, the part will be repaired or replaced by Kohler Co. at no charge to the owner. Any such part repaired or replaced under the warranty will be warranted for the remaining warranty period.

(2) Any warranted part that is scheduled only for regular inspection in the owner's manual supplied, is warranted for the warranty period stated above. Any such part repaired or replaced under warranty will be warranted for the remaining warranty period.

(3) Any warranted part that is scheduled for replacement as required maintenance in the owner's manual supplied, is warranted for the period of time prior to the first scheduled replacement point for that part. If the part fails prior to the first scheduled replacement, the part will be repaired or replaced by Kohler Co. at no charge to the owner. Any such part repaired or replaced under warranty will be warranted for the remainder of the period prior to the first scheduled replacement point for the period prior to the first scheduled replacement point for the period prior to the first scheduled replacement point for the period prior to the first scheduled replacement point for the part.

(4) Add-on or modified parts that are not exempted by the Air Resources Board may not be used. The use of any nonexempted add-on or modified parts by the ultimate purchaser will be grounds for disallowing a warranty claim. The manufacturer will not be liable to warrant failures of warranted parts caused by the use of a non-exempted add-on or modified part.

PARTS COVERED BY WARRANTY

Listed below are the parts (if equipped) covered by the Federal and California Emission Control Systems Warranty. Some parts listed below may require scheduled maintenance and are warranted up to the first scheduled replacement point for that part.

- Oxygen sensor
- Intake manifold
- Exhaust manifold
- Catalytic muffler
- Thermal reactor muffler
- Spark advance module
- Crankcase breather
- Air Injection System
 - -Air pump or pulse valve assembly
 - -Control/distribution valve
 - -Distribution manifold
 - -Air hoses
 - -Vacuum lines
- Ignition module(s) with high tension lead
- Gaseous fuel regulator
- Electronic control unit
- Carburetor or fuel injection system
- Fuel metering valve
- Air filter, fuel filter, and spark plugs (only to first scheduled replacement point)
- Evaporative System
 - -Carbon canister and carbon canister mounting bracket
 - -Carbon canister filter
 - -Purge port/orifice connector
 - -Fuel tank
 - -Fuel cap and fuel cap gasket
 - -Primer bulb canister
 - -Fuel line (for liquid fuel and fuel vapors), fuel line fittings and clamps
 - -Carburetor purge port connector

Limitations

This Emission Control Systems Warranty shall not cover any of the following:

- a. Consequential damages such as loss of time, inconvenience, loss of use of the engine or equipment, etc.
- b. Diagnosis and inspection fees that do not result in eligible warranty service being performed.

C) CALIFORNIA AND FEDERAL EXHAUST EMISSION CONTROL WARRANTY STATEMENT YOUR WARRANTY RIGHTS AND OBLIGATIONS

The California Air Resources Board, US Environmental Protection Agency ("US EPA") and Kohler Co. are pleased to explain the exhaust emission control systems warranty on your 2018-2020 Off-Road Large Spark-Ignition engine displacing less than 1 liter ("LSI <1L") and engine powered equipment as applicable. In California and the USA, LSI <1L must be designed, built and equipped to meet California and US EPA stringent anti-smog standards. Kohler Co. must warrant the emission control systems on your LSI <1L for the period listed below provided there has been no abuse, neglect or improper maintenance of your LSI <1L.

Your exhaust emission control systems may include parts such as carburetors, fuel-injection systems, the ignition system, and catalytic converters.

MANUFACTURER'S WARRANTY COVERAGE:

The 1995 and later LSI <1L exhaust emission control system is warranted for three years. If any exhaust emissionrelated part on your LSI <1L is defective, the part will be repaired or replaced by Kohler Co.

OWNER'S WARRANTY RESPONSIBILITIES:

As the LSI <1L owner, you are responsible for the performance of the required maintenance listed in your owner's manual. Kohler Co. recommends that you retain all receipts covering maintenance on your LSI <1L, but Kohler Co. cannot deny warranty solely for the lack of receipts. As the LSI <1L owner, you should however be aware that Kohler Co. may deny you warranty coverage if your LSI <1L or a part has failed due to abuse, neglect, improper maintenance or unapproved modifications.

You are responsible for presenting your LSI <1L to a Kohler Co. distribution or service center as soon as a problem exists. The warranty repairs should be completed in a reasonable amount of time, not to exceed 30 days. If you have a

question regarding your warranty coverage, you should contact Kohler Dealer at 1-800-544-2444 or visit www.KohlerEngines.com.

GENERAL EMISSIONS WARRANTY COVERAGE

The warranty period begins on the date the engine or equipment is delivered to an ultimate purchaser. Kohler Co. warrants to the ultimate purchaser and each subsequent purchaser that the engine is:

Designed, built, and equipped so as to conform with all applicable regulations adopted by the Air Resources Board and US EPA; and Free from defects in materials and workmanship that cause the failure of a warranted part to be identical in all material respects to the part as described in the engine manufacturer's application for certification.

The warranty on emissions-related parts is as follows:

(1) Any warranted part that is not scheduled for replacement as required maintenance in the owner's manual supplied, is warranted for the warranty period stated above. If any such part fails during the period of warranty coverage, the part will be repaired or replaced by Kohler Co. at no charge to the owner. Any such part repaired or replaced under the warranty will be warranted for the remaining warranty period.

(2) Any warranted part that is scheduled only for regular inspection in the owner's manual supplied, is warranted for the warranty period stated above. Any such part repaired or replaced under warranty will be warranted for the remaining warranty period.

(3) Any warranted part that is scheduled for replacement as required maintenance in the owner's manual supplied, is warranted for the period of time prior to the first scheduled replacement point for that part. If the part fails prior to the first scheduled replacement, the part will be repaired or replaced by Kohler Co. at no charge to the owner. Any such part repaired or replaced under warranty will be warranted for the remainder of the period prior to the first scheduled replacement point for the period prior to the first scheduled replacement point for the period prior to the first scheduled replacement point for the period prior to the first scheduled replacement point for the part.

(4) Add-on or modified parts that are not exempted by the Air Resources Board may not be used. The use of any nonexempted add-on or modified parts by the ultimate purchaser will be grounds for disallowing a warranty claim. The manufacturer will not be liable to warrant failures of warranted parts caused by the use of a non-exempted add-on or modified part.

PARTS COVERED BY WARRANTY

Listed below are the parts (if equipped) covered by the Federal and California Emission Control Systems Warranty. Some parts listed below may require scheduled maintenance and are warranted up to the first scheduled replacement point for that part.

- Oxygen sensor
- Intake manifold
- Exhaust manifold
- Catalytic muffler
- Thermal reactor muffler
- Fuel line, fuel line fittings and clamps
- Spark advance module
- Crankcase breather
- Air Injection System
 - -Air pump or pulse valve assembly -Control/distribution valve -Distribution manifold -Air hoses -Vacuum lines
- Ignition module(s) with high tension lead
- Gaseous fuel regulator
- Electronic control unit
- Carburetor or fuel injection system
- Fuel metering valve
- Air filter, fuel filter, and spark plugs (only to first scheduled replacement point)

Limitations

This Emission Control Systems Warranty shall not cover any of the following:

- a. Consequential damages such as loss of time, inconvenience, loss of use of the engine or equipment, etc.
- b. Diagnosis and inspection fees that do not result in eligible warranty service being performed.



All Models

Warranty

Policies and Procedures

BLN-50225_P18 Revision March, 2019 SHYDRO-GEAR®

Hydro-Gear[®] Warranty Policies and Procedures

Limited Warranty

BLN-50225_P18 March, 2019

Hydro-Gear Limited Partnership (hereinafter referred to as "Hydro-Gear") warrants to the original equipment manufacturer (OEM), authorized distributor, or authorized servicing dealer purchasing a Hydro-Gear product or replacement parts (such purchaser is hereinafter referred to as "Buyer") that the product or replacement parts will be free from defects in material and workmanship at the time of shipment from Hydro-Gear, and will conform to such drawings and specifications as are applicable to the product or replacement parts under Hydro-Gear's sales agreement with Buyer.

The duration of this limited warranty is as set forth in the section below under the heading "WARRANTY PERIODS." During the applicable period of warranty, Hydro-Gear shall repair or replace at its option those products or their parts which are found by Hydro-Gear to be defective in material or workmanship at time of shipment, provided that Hydro-Gear or its authorized representative is first advised in writing of Buyer's contention of such defect (during such warranty period) and provided further, that the product or, if applicable, the replacement part in question is made available for inspection by Hydro-Gear or its authorized representative. To facilitate inspection, Hydro-Gear may request return of the product and/or part which Buyer contends to be defective. Product or parts failures or malfunctions which are not attributable to defects in material and/or workmanship, and which are not covered by the said warranty include, but are not limited to:

- * Inadequate, contaminated, or improper fluid.
- * Accident, abuse, improper maintenance, or neglect.
- * Stripped keyways, or splines stripped or worn on external shaft end.
- * Improper mounting of external pulleys, gears, couplings, etc.
- * Improper electrical connection or power supply.
- * Corrosion, or other damage, resulting from battery acid leakage.
- * Operating above those speeds, weights limits, pressures, or temperatures recommended by Hydro-Gear.
- * Use of the product in a manner or for a purpose not originally intended for by Hydro-Gear or failure to use in strict accordance with Hydro-Gear's written instructions.
- * Repairs or installation by personnel other than as authorized by Hydro-Gear.
- * Transportation.
- * Use of parts other than Genuine Hydro-Gear Parts or other parts authorized in writing by Hydro-Gear.
- * Misdiagnosis of component failure.
- * Maintenance items such as filters, oil, etc.

THE WARRANTIES SET FORTH HEREIN ARE IN LIEU OF AND TO THE EXCLUSION OF ALL OTHER WARRANTIES, WHETHER EXPRESS, IMPLIED, OR STATUTORY, INCLUDING BUT NOT BY WAY OF LIMITATION, WARRANTIES OF MERCHANTABILITY OR FITNESS FOR A PARTICULAR PURPOSE.

HYDRO-GEAR'S LIABILITY, WHETHER OF WARRANTY, NEGLIGENCE, OR OTHERWISE, IS LIMITED TO THE REPAIR OR REPLACEMENT AS HEREIN PROVIDED OR, AT HYDRO-GEAR'S SOLE OPTION, TO A REFUND OF THE PURCHASE PRICE. THIS SHALL BE HYDRO-GEAR'S SOLE AND MAXIMUM LIABILITY AND UNDER NO CIRCUMSTANCES SHALL HYDRO-GEAR BE LIABLE FOR LIQUIDATED, SPECIAL, INCIDENTAL OR CONSE-QUENTIAL DAMAGES.

If Buyer grants warranty on Hydro-Gear products of greater scope than the warranties provided by Hydro-Gear, or extends any warranty period beyond the applicable period described in **"WARRANTY PERIODS,"** Buyer does so at its sole risk and expense and Buyer will indemnify and hold Hydro-Gear harmless from any claims of any party based on such greater warranty or period, and any expenses incurred in the defense of such claims. This warranty only applies to OEM's, authorized distributors, authorized servicing dealers, and by its terms does not extend to any person buying the product from such OEM, authorized distributor, or authorized servicing dealer, for personal, family, or household use. If Buyer makes available the benefits of this warranty to its customer, and if the Magnuson-Moss Warranty Improvement Act (Pub. L. 93-637) or similar state laws should apply, Buyer assumes all responsibility for compliance with such laws and any expenses incurred in the defense of any such claims, thereunder.

All Models

Hydro-Gear® Warranty Policies and Procedures

Warranty Periods

BLN-50225_P18 March, 2019

Note: Proof of purchase must be available if requested to assist in determining commencement of the warranty period. If proof of purchase is not available, the Hydro-Gear Serial Number will determine the commencement of the warranty period.

I. ORIGINAL (OEM) INSTALLED PRODUCTS

- **A. REVIEWED TWO YEAR NONCOMMERCIAL* USAGE** (See Figure 1, Hydro-Gear Warranty Time Frames) The warranty period shall be limited to the earlier of:
 - (i) 24 consecutive months (2 years) from the date of first sale** of the product, or
 - (ii) 24 consecutive months (2 years) from the date of manufacture if proof of purchase is not available upon request, and is subject to a limitation of 48 consecutive months (4 years) from the date of manufacture.***
- **B. REVIEWED ONE YEAR COMMERCIAL USAGE** (See Figure 1, Hydro-Gear Warranty Time Frames) The warranty period shall be limited to the earlier of:
 - (i) 12 consecutive months (1 year) from the date of the first sale of the product, or
 - (ii) 90 days from the date of the first sale of the product on Rental applications; or
 - (iii) 12 consecutive months (1 year) from the date of manufacture if proof of purchase is not available upon request, and is subject to a limitation of 48 consecutive months (4 years) from the date of manufacture.
- **C. REVIEWED TWO YEAR COMMERCIAL USAGE** (See Figure 1, Hydro-Gear Warranty Time Frames) The warranty period shall be limited to the earlier of:
 - (i) 24 consecutive months (2 years) from the date of the first sale of the product, or
 - (ii) 90 days from the date of the first sale of the product on Rental applications; or
 - (iii) 24 consecutive months (2 years) from the date of manufacture if proof of purchase is not available upon request, and is subject to a limitation of 48 consecutive months (4 years) from the date of manufacture.

II. REPLACEMENT PARTS AND UNITS

A. HYDRO-GEAR REPLACEMENT PARTS

- (i) All parts shall be warranted for 90 days from the date of <u>first sale</u>, or the balance of the original product warranty, whichever is longer.
- (ii) This warranty is subject to a limitation of 48 consecutive months (4 years) from the date of manufacture.

B. HYDRO-GEAR REPLACEMENT UNITS

- (i) Replacement units shall be warranted for 180 days from the date of <u>first sale</u>, or the balance of the original product warranty, whichever is longer.
- (ii) Nevertheless, the warranty period for replacement units in Rental applications is limited to 90 days from the date of <u>first sale</u>.
- (iii) These warranties for replacement units are subject to a limitation of 48 consecutive months (4 years) from the date of manufacture.
- △ All Product repairs and replacements must be performed by an authorized dealer or service center to prevent Hydro-Gear's warranty from being voided.
- * Noncommercial any vehicle not reviewed for commercial use by Hydro-Gear.
- ** <u>First sale</u> is considered the date a vehicle, replacement part or replacement unit is first sold by Buyer (OEM, authorized distributor, or authorized servicing dealer).
- *** <u>48 consecutive months (4 years) from the date of manufacture</u> Any warranty period listed herein will remain in effect for its entire duration on any sale of the product by Buyer occurring up to 48 consecutive months (4 years) from the date of manufacture by Hydro-Gear. Hydro-Gear will not reimburse Buyer on warranty claims pertaining to products sold by Buyer more than 48 consecutive months (4 years) from the date of manufacture by Hydro-Gear. In the latter case, any warranty offered by Buyer is at the sole risk and expense of Buyer. In such case, Buyer will indemnify and hold Hydro-Gear harmless from the claims of any party based on such warranty, and from any expenses incurred in the defense of such claims.

Warranty Claims Procedure

- A. Claims submitted to Hydro-Gear will require a Hydro-Gear, OEM, Outdoor Power Equipment Institute (OPEI) or equivalent claim form from the servicing dealer. Dealer claims must provide all pertinent information typical on OPEI claim forms, i.e.., owner's name, servicing dealer, Hydro-Gear Serial Numbers, symptoms, repair date, and type of use, etc.
- B. Complete Hydro-Gear product Model Number and Serial Number must be provided.
- C. All claims must be filed within 45 days of unit failure.
- D. Warranty claims will be processed in accordance with: BLN-51371 for the United States and Canada; BLN-51373 for Europe, and BLN-51374 for Australia.
- E. Hydro-Gear reserves the right to reduce or reject a warranty claim which does not comply with the stated procedures.
- F. Warranty labor rate(s) will be set by Hydro-Gear.
- G. Labor rate time guidelines will be as follows:

| | | Electric Units | | |
|----------------------------|---------------------------|----------------|---|---------------------------|
| Hydraulic Units | | | Electric Unit (Transaxle) Replacement | Up to Two hours maximum |
| Hydraulic Unit Replacement | Up to Two hours maximum | | Electric Unit (Transaxle) External Repair | Up to One hour maximum |
| Hydraulic External Repair | Up to One hour maximum | | Electric Unit (Transaxle) Internal Repair | Up to Three hours maximum |
| Hydraulic Internal Repair | Up to Three hours maximum | | Electric Component Replacement or Repair | Up to One hour maximum |

| | Hydro-Gear Warranty Time Frames | | | |
|--|---------------------------------|----------------------------|----------------------------|--|
| Hydraulic Product Group | 2 Year Noncommercial Usage | 1 Year Commercial Usage | 2 Year Commercial Usage | |
| ZT-1800 / ZT-2100 / ZT-2200 (EZT) ZT-2800 | Yes | No | No | |
| ZT-3100 / ZT-3200 | Yes | Yes | No | |
| ZT-3400 / ZT-3600 / ZT-3800 / ZT-4400 / ZT-5400 | Yes | - | Yes | |
| SST | Yes | No | No | |
| RT-310 | Yes | Yes | No | |
| T1 / T2 / T3 | Yes | No | No | |
| 310-0510 / 310-0610 / 310-0710 | Yes | No | No | |
| 310-2000 / G700 / 310-3000 / 310-3500 | Yes | No | No | |
| Pumps (PC) | Yes | Yes | No | |
| Pumps (PJ, PE, PL, PG, PK, PR, PW, PY) | Yes | - | Yes | |
| Piston Motor (HGM-H, PRM) | Yes | - | Yes | |

Figure 1: Hydraulic Warranty Time Frames

| | Smartec Warranty Time Frames | | | |
|------------------------|---|----|----|--|
| Electric Product Group | 2 Year1 Year2 YearNoncommercial UsageCommercial UsageCommercial Usage | | | |
| Electric Drive - ZT | Yes | No | No | |
| Electric Drive - LT | Yes | No | No | |

Figure 2: Smartec Warranty Time Frames

a) All warranty times listed in Figures 1 & 2 are for products originally installed in a machine by an OEM manufacturer. b) See sections I(B), I(C), II(A) and II(B) on the **Warranty Periods** page for Rental Application, Replacement Part, and Replacement Unit warranty information.



Battery Warranty Terms

The OE Interstate Battery will be covered under a free replacement warranty for 6 months. This warranty period will begin the date the lawnmower is purchased by the end user.

Battery Warranty Process

If you have a lawnmower that won't start, please complete these steps before calling for a warranty replacement. Completion of these steps before calling will expedite the warranty process.

- 1. Check the voltage of the battery. If the voltage reading is at or below 12.60 volts, the battery is most likely discharged and needs a slow recharge. If this is the case, move to step 2. If your battery's voltage is above 12.60 volts, move to step 5.
- 2. Charge the battery with a slow charger (4 amps or less). If you have an automatic shut-off charger, connect the battery to the charger and let the charger complete its charge cycle. If using a manual charger, utilize the following chart to determine necessary recharge time (a 15-60 minute charge WILL NOT be a sufficient recharge for a discharged battery and will be refused for warranty):

| Battery | State of | Recommended Charge Time (Hours) | | |
|---------|----------|------------------------------------|--------|---------|
| Voltage | Charge | 1 Amp | 2 Amps | 4 Amps* |
| 12.84 | 100% | 0 | 0 | 0 |
| 12.60 | 70% | 20 | 10 | 5 |
| 12.40 | 50% | 32 | 16 | 8 |
| 12.20 | 25% | 52 | 26 | 13 |
| 12.00 | 0% | 72 | 36 | 18 |

Open Circuit Voltage

- 3. Once recommended charging time is complete, let battery rest for as long as possible (up to 24 hours) to deplete surface charge and increase testing accuracy.
- 4. Check voltage again. If the battery's voltage is still below 12.60 volts, repeat step 2. If voltage is above 12.60 volts, move to step 5.
- 5. Load test the battery according the instructions of your load tester and to the ratings of the battery. If the battery passes the load test, it can be re-installed in the lawnmower.
- 6. If the battery fails the load test, please contact Interstate Batteries at the number below to process the warranty battery. Please have the battery with you as the part number and manufacturer's date code will be required.

Interstate Batteries of NWMO (816) 424-3417 sales@myinterstatestore.com

SPECIFICATIONS

AVENUE

| MODEL | 1842KAJ-A115 | 2354KOJ-A115 | | |
|--|--|---|--|--|
| Engine | 18hp Kawasaki FR600 (603cc) | 23hp Kohler KT730 (725cc) | | |
| Hydrostatic Transmissions | Hyd | ro-Gear EZT | | |
| Steering Control | Sin | gle Joystick | | |
| Fuel Capacity | Ę | Gallons | | |
| Tires, Rear | 18 X 8.5-8 Turf | 18 X 9.5-8 Turf | | |
| Tires, Front | 13x | 5-6 Smooth | | |
| Turning Radius | Z | Zero-Turn | | |
| Ground Speed | | | | |
| Forward | 7 MPH | (infinitely variable) | | |
| Reverse | | d (infinitely variable) | | |
| Length | 79" | | | |
| Height, | 29" (Seat Cushion), 45" (Seat Back) | | | |
| Width, Tractor (outside rear tires) | 42¾ " | 44½" | | |
| Width, Deck | 42³⁄4" | 55 ½ " | | |
| (with deck chute up) (with deck chute down) | 4274 54¼" | 66½" | | |
| Cutting Width | 42" | 54" | | |
| Blade Length (3 per deck) | 21" | 18 3/8 " | | |
| Cutting Height | 1½" to 4½ | " (¼ " increments) | | |
| Weight (actual) | 587# | 635# | | |
| Standard Features | Stand-Up Deck, Electric Start, Sewn Seat, Se | wn Arm Rest, Cup Holder, Fixed Front End, Hitch Plate | | |

BOULEVARD

| BOOLEVAILD | | | | | | |
|--|--|---|------------------------|-------------------------|----------------------|--|
| MODEL | 2348KOJ-B215 | 2354KOJ-B215 | 2354KOT-B215 | 2360KOT-B215 | 2360KOJ-B215 | |
| Engine | | 23hp Kohler KT730 (725cc) | | | | |
| Hydrostatic Transmissions | | Hydro-C | Gear ZT-2800 w/RTN S | Spring | | |
| Steering Control | Single J | oystick | Twinstick | Controls | Single Joystick | |
| Fuel Capacity | | • | 5 Gallons | | | |
| Tires, Rear | 20x10-10 Turf | | 20x12-1 | 0 Turf | | |
| Tires, Front | | | 13 X 6.5-6 Smooth | | | |
| Turning Radius | | | Zero-Turn | | | |
| Ground Speed | | | | | | |
| Forward | | 7½ MPH (infinitely variable) | | | | |
| Reverse | 4 MPH (infinitely variable) | | | | | |
| Length | 79" | | | | | |
| Height, | 30" (Seat Cushion), 46" (Seat Back) | | | | | |
| Width, Tractor (outside rear tires) | 47¼" 48½" | | | | | |
| Width, Deck (with deck chute up) | 49 ⁵ / ₈ " | , · · · · · · · · · · · · · · · · · · · | | | | |
| (with deck chute down) | 57¾" 66½" 73½" | | | | | |
| Cutting Width | 48" 54" 60" | | | | | |
| Blade Length (3 per deck) | 17" $18\frac{3}{8}$ " 21" | | | | | |
| Cutting Height | $1\frac{1}{2}$ " to $4\frac{1}{2}$ " ($\frac{1}{4}$ " increments) | | | | | |
| Weight (actual) | 688# | | | | | |
| Standard Features | Stand-Up Deck, Hour | Meter, Electric Start, Se | ewn Seat, Sewn Arm Res | t, Cup Holder, Fixed Fr | ont End, Hitch Plate | |

Specifications subject to change without prior notice



PRODUCT MANUAL

AVENUE A115 BOULEVARD B215

Country Clipper Division

Shivvers Manufacturing, Inc. 613 W. English St. Corydon, IA 50060-0467 Ph. 641-872-2544 Fax. 641-872-1593

P-13525 (Rev C - 4/22)